### **REVIEW ARTICLE**

# Diversification in evolutionary arenas—Assessment and synthesis •

### **Abstract**

Understanding how and why rates of evolutionary diversification vary is a key issue in evolutionary biology, ecology, and biogeography. Evolutionary rates are the net result of interacting processes summarized under concepts such as adaptive radiation and evolutionary stasis. Here, we review the central concepts in the evolutionary diversification literature and synthesize these into a simple, general framework for studying rates of diversification and quantifying their underlying dynamics, which can be applied across clades and regions, and across spatial and temporal scales. Our framework describes the diversification rate (d) as a function of the abiotic environment (a), the biotic environment (b), and clade-specific phenotypes or traits (c); thus,  $d \sim a,b,c$ . We refer to the four components (a-d) and their interactions collectively as the "Evolutionary Arena." We outline analytical approaches to this framework and present a case study on conifers, for which we parameterize the general model. We also discuss three conceptual examples: the Lupinus radiation in the Andes in the context of emerging ecological opportunity and fluctuating connectivity due to climatic oscillations; oceanic island radiations in the context of island formation and erosion; and biotically driven radiations of the Mediterranean orchid genus Ophrys. The results of the conifer case study are consistent with the long-standing scenario that low competition and high rates of niche evolution promote diversification. The conceptual examples illustrate how using the synthetic Evolutionary Arena framework helps to identify and structure future directions for research on evolutionary radiations. In this way, the Evolutionary Arena framework promotes a more general understanding of variation in evolutionary rates by making quantitative results comparable between

Nicolai M. Nürk and H. Peter Linder equally contributed to this work.

This is an open access article under the terms of the Creative Commons Attribution License, which permits use, distribution and reproduction in any medium, provided the original work is properly cited.

© 2020 The Authors. Ecology and Evolution published by John Wiley & Sons Ltd.

<sup>&</sup>lt;sup>1</sup>Department of Plant Systematics, Bayreuth Center of Ecology and Environmental Research (BayCEER), University of Bayreuth, Bayreuth, Germany

<sup>&</sup>lt;sup>2</sup>Department of Systematic & Evolutionary Botany, University of Zurich, Zurich, Switzerland

<sup>&</sup>lt;sup>3</sup>German Centre for Integrative Biodiversity Research (iDiv) Halle-Jena-Leipzig, Leipzig, Germany

<sup>&</sup>lt;sup>4</sup>Department of Botany, University of Otago, Dunedin, New Zealand

<sup>&</sup>lt;sup>5</sup>Department of Botany, University of Hohenheim, Stuttgart, Germany

<sup>&</sup>lt;sup>6</sup>Naturalis Biodiversity Center, Understanding Evolution Group, Leiden, The Netherlands

<sup>&</sup>lt;sup>7</sup>Groningen Institute for Evolutionary Life Sciences, University of Groningen, Groningen, The Netherlands

<sup>&</sup>lt;sup>8</sup>Department of Biogeography, Bayreuth Center of Ecology and Environmental Research (BayCEER), University of Bayreuth, Bayreuth, Germany

<sup>&</sup>lt;sup>9</sup>School of Geography, University of Nottingham, Nottingham, UK

<sup>&</sup>lt;sup>10</sup>Department of Ecology and Evolutionary Biology, Yale University, New Haven, Connecticut

<sup>&</sup>lt;sup>11</sup>Department of Biological Sciences, University of Bergen, Bergen, Norway

<sup>&</sup>lt;sup>12</sup>Plant Ecology, University of Bayreuth, Bayreuth, Germany

<sup>13</sup>Department of Disturbance Ecology, Bayreuth Center of Ecology and Environmental Research (BayCEER), University of Bayreuth, Bayreuth, Germany

<sup>14</sup>Johannes Gutenberg-Universität, Mainz, Germany

<sup>15</sup>University Museum, University of Bergen, Bergen, Norway

#### Correspondence

Nicolai M. Nürk, Department of Plant Systematics, Bayreuth Center of Ecology and Environmental Research (BayCEER), University of Bayreuth, Universitätsstraße 30, 95447 Bayreuth, Germany. Email: nuerk@uni-bayreuth.de

#### **Funding information**

WinUBT (Bayreuth), Grant/Award Number: conference grant; H2020 European Research Council, Grant/Award Number: ERC Advanced Grant 741413 Humans on Planet Earth (; Deutsche Forschungsgemeinschaft, Grant/Award Number: 741413 case studies, thereby allowing new syntheses of evolutionary and ecological processes to emerge.

### KEYWORDS

adaptive radiation, conifer phylogeny, macroevolutionary theory, phylogenetic comparative methods, species diversification, trait disparification

### 1 | INTRODUCTION

"In reviewing the literature, we are struck that there is no one formula for developing a convincing hypothesis about diversification and its causes."

(Donoghue & Sanderson, 2015, p. 263).

Biologists have long been fascinated by the circumstances under which species diversification and trait disparification rates-evolutionary radiations-are accelerated. Studies in recent decades on evolutionary radiations (words in bold are in the Glossary) have produced a proliferation of terminology and new statistical approaches. These developments in (macro) evolution are largely based on the adaptive radiation paradigm (Osborn, 1902; Schluter, 2000; Simpson, 1944, 1953), a metaphorical concept describing the evolution of a multitude of ecological forms from a single common ancestor. The paradigm, however, complicates quantitative comparisons of the trajectories and correlates of diversification between evolutionary lineages (species, clades) and among geographical regions, and does not address the circumstances under which evolutionary stasis or decline may occur. Here, we build on current theoretical foundations and propose a conceptual framework for the integrative study of shifts and stasis in diversification rates. It is not our aim to thoroughly review the literature on evolutionary radiations; rather, we provide an overview of recent developments and integrate these into a framework that can in principle be quantified in all systems, from cellular to global spatial scales and spanning ecological to evolutionary time frames.

### 1.1 | A short history of diversification theory

Darwin, in sharp contrast to early-nineteenth-century dogma, envisioned evolution to be gradual, with small changes accumulating from generation to generation, eventually leading to species divergence (Orr, 2005). This gradualist view was soon challenged and seemingly contradicted by the fossil record, leading to the appreciation that rates of divergent evolution are uneven through time and among clades, sometimes generating species and ecomorphological diversity in evolutionary radiations (Mayr, 1954; Stanley, 1979), while at other times demonstrating long-term stasis (Eldredge & Gould, 1972; Flegr, 2010; Gould & Eldredge, 1977) or decline in diversity (Benton, 1995; Rohde & Muller, 2005).

The development of phylogenetic theory (Hennig, 1950, 1965) followed by the generation of massive DNA sequence datasets, increased computing power, and the proliferation of analytical methods (i.a., maximum likelihood, Felsenstein, 1973, 1981; Bayesian inference, Huelsenbeck, Ronquist, Nielsen, & Bollback, 2001; Bayesian molecular dating, Drummond, Ho, Phillips, & Rambaut, 2006; multispecies coalescence, Degnan & Rosenberg, 2006; Edwards, 2009) have resulted in a vast accumulation of progressively higher quality phylogenies (Maddison, 1997; e.g., Brassac & Blattner, 2015), leading to recognition of monophyletic groups and estimates of the temporal dynamics of evolutionary radiations (Alfaro et al., 2009; Magallón & Sanderson, 2001; Morlon, 2014; Nee, May, & Harvey, 1994; Rabosky, 2014; Stadler, 2011). These have revealed orders-of-magnitude differences in clade diversification rates, exemplified by Amborella trichopoda, an understory shrub endemic to New Caledonia, which is the only species of an angiosperm clade that is sister to, and therefore just as old as, the clade that contains all remaining ca. 400,000 species of flowering plants (Albert et al., 2013).

Placing such salient diversification rate differences into a striking temporal context, Salzburger (2018, p. 705) recently noted that within "the time span that it took for 14 species of Darwin's finches to evolve on the Galapagos archipelago [...], about 1,000 cichlid species evolved in Lake Malawi alone."

## 1.2 | Drivers of evolutionary radiations

The importance of traits and environments for understanding the mechanisms underlying evolutionary radiations was emphasized by Simpson (1944), and he postulated that most radiations are underpinned by adaptation. His adaptive radiation model envisioned diversification to take place in adaptive zones. A species may enter new adaptive zones by the evolution of new traits, climate change, or the formation of novel landscapes and disturbance regimes, such as newly emerged volcanic islands or human-induced night-light environments around the globe (Erwin, 1992; Simpson, 1953). The adaptive zone is a metaphor for the ways in which evolutionary innovations interact with environmental factors to modulate species diversification and trait disparification rates (Olson, Arroyo-Santos, & Vergara-Silva, 2019; de Vladar, Santos, & Szathmary, 2017), and Simpson's concept of adaptive radiation underpinned and inspired a highly productive period of research on evolutionary radiations (e.g., Baldwin, 1997; Cooney et al., 2017; Fryer, 1969; Hughes & Eastwood, 2006; Losos, 1994; Losos & Ricklefs, 2009; Margues, Meier, & Seehausen, 2019; Sanderson & Donoghue, 1994; Wagner, Harmon, & Seehausen, 2012).

The effects of traits on species diversification (the interplay of speciation and extinction rates), combined with the temporal sequence of geographic movement and environmental change, estimated across a phylogenetic tree, have led to the recognition of key innovations (Heard & Hauser, 1995; Hunter, 1998; Liem, 1973; Miller, 1949; Sanderson & Donoghue, 1994; Van Valen, 1971). Key innovations are exemplified by freezing tolerance in Antarctic fishes (Portner, 2002) and herbaceous life-history strategies for occupying seasonally freezing environments by flowering plants (Zanne et al., 2014). In addition, phylogenetic comparative studies (Felsenstein, 1985; Harmon, 2018) have revealed the importance of key events, such as mass extinctions (e.g., of dinosaurs), climate change (e.g., late Miocene aridification), and orogeny (e.g., of the Andes and the New Zealand alps). Including evolutionary changes in genomic structure has led to the recognition that the connections between key innovations, key events, and diversification rate shifts can be complex (Erwin, 2001, 2017), for example, in the context of hybridization and whole-genome duplications in flowering plants (Landis et al., 2018; Naciri & Linder, 2020; Tank et al., 2015) or African Rift Lake cichlids (Irisarri et al., 2018; Meier et al., 2017). Generally, however, it is the interaction between variable intrinsic (e.g., genome duplication) and extrinsic (e.g., climate change) factors that is thought to modulate diversification rates (for a review on context-dependent diversification see Donoghue & Sanderson, 2015; on the interplay of dispersal and biome shifts see Donoghue & Edwards, 2014).

The interaction between intrinsic (lineage-specific) and extrinsic (environmental) factors provides the **ecological opportunity** for adaptive radiations to occur (Erwin, 2015). Simpson (1953) summarized such opportunities in terms of three factors: (i) physical access to an environment, resulting from dispersal, or from the change of geo-ecological conditions in the region where a lineage already occurs; (ii) lack of effective competition in the environment, because no suitably adapted lineages already occur there; and (iii) genetic capacity and adaptability of a lineage, which can be manifested in the evolution of key innovations, or more generally, in the ability to more readily explore the character space of certain trait innovations (Nürk, Atchison, & Hughes, 2019). All three conditions have to be met for successful adaptive radiation to start (Donoghue & Edwards, 2014; Stroud & Losos, 2016).

The evolution of diversity ultimately requires the evolution of reproductive isolation, which can be promoted by geographic fragmentation. Geographic isolation can result in stochastic divergence underpinned by intensified genetic drift in smaller populations (Duret, 2002; Kimura, 1968), eventually leading to allopatric speciation. Repeated allopatric speciation can result in "nonadaptive" radiation (Comes, Tribsch, & Bittkau, 2008; Gittenberger, 1991; Verboom, Bergh, Haiden, Hoffmann, & Britton, 2015). Such (mainly) isolation-driven processes are contrasted to ecological speciation, which is driven by divergent selection pressures from the environment, implying that there will be (some) adaptation. Ecological speciation can result in repeated evolution of phenotypes and trait-environment interactions in adaptive radiations (trait utility; Schluter, 2000). However, in most radiations both ecological adaptation (natural selection) and geographic isolation (intensified genetic drift) are involved (Brawand et al., 2014; Gittenberger, 2004), although their relative contributions to diversification may vary between study systems (Czekanski-Moir & Rundell, 2019; Naciri & Linder, 2020; Rundell & Price, 2009).

Variation in the relative contributions of nonadaptive and adaptive processes to diversification was encapsulated by Simpson (1953) in his distinction between "access to an environment" and "lack of competition in that environment." In ecological niche theory, it is well appreciated that species live in environments that can be described by abiotic and biotic factors (for a review on the various aspects of niche concepts see McInerny & Etienne, 2012; McInerny, Etienne, & Higgins, 2012). Both abiotic and biotic factors can influence diversification rates (Holt, 2009) and may have varying or even opposite effects (Bailey, Dettman, Rainey, & Kassen, 2013) on speciation probability and extinction risk (Ezard, Aze, Pearson, & Purvis, 2011). Species interactions can drive diversification (Brodersen, Post, & Seehausen, 2018; Gavini, Ezcurra, & Aizen, 2019), or can have negative effects on species diversity, for example, under competition for limited resources (Harpole et al., 2016; Rosenblum et al., 2012). On the other hand, heterogeneous abiotic conditions appear to be generally associated with higher species diversity (Rainey & Travisano, 1998; see also Erwin, 2001) potentially due to higher carrying capacities of larger and more heterogeneous areas (Field et al., 2009; Storch & Okie, 2019; Wagner, Harmon, & Seehausen, 2014), greater topographic complexity (Badgley et al., 2017; Sundaram et al., 2019), more climatic variability (Flantua, O'Dea, Onstein, Giraldo, & Hooghiemstra, 2019; Weigelt, Steinbauer, Cabral, & Kreft, 2016), or more complementary disturbance dynamics concordant or discordant with life histories (Jentsch & White, 2019). Indeed, abiotic and biotic factors and their effects on diversification are firmly established in research on evolutionary radiations (Aguilée, Gascuel, Lambert, & Ferriere, 2018; Condamine, Romieu, & Guinot, 2019; Ezard et al., 2011) and both factors are part of the extrinsic environment in which the evolution of a lineage takes place.

In general, it is not the particular sequence of trait evolution or access to a novel environment that triggers a radiation, but the establishment/evolution of a complementary state-either the establishment of an environment that fits a pre-evolved trait or an exaptation, or the evolution of the trait that is an adaptation to a preexisting environment (Bouchenak-Khelladi, Onstein, Xing, Schwery, & Linder, 2015; Kozak & Wiens, 2010; Nürk, Michling, & Linder, 2018; Wagner et al., 2012). Exploring the theoretical arguments that underpin such context-dependent radiations, Donoghue and Sanderson (2015) coined the terms synnovation for interacting combinations of (several) innovative traits, and confluence to describe sequential combinations of a set of traits and events along the stem lineages of radiating clades. The idea that evolutionary radiations are the product of synnovations and confluences of multiple intrinsic and extrinsic factors has gained momentum (Arakaki et al., 2011; Guerrero, Rosas, Arroyo, & Wiens, 2013; Harmon et al., 2019; Linder & Bouchenak-Khelladi, 2017; Nürk, Atchison, et al., 2019; Seehausen, 2015; Wagner et al., 2012).

# 2 | THE EVOLUTIONARY ARENA FRAMEWORK

### 2.1 Description of the framework

Here, we synthesize these insights into the drivers of evolutionary radiations—the context-dependent interplay between clade-specific intrinsic and extrinsic biotic and abiotic factors—into a simple framework, which we call the "Evolutionary Arena" (EvA). In EvA, the diversification (or disparification) rate of a focal lineage is a function of three components into which all macroevolution-relevant processes can be grouped and parameterized:

### $d \sim a,b,c$

where d = diversification or disparification rate, a = abiotic environment, b = biotic environment, and c = clade-specific phenotypes or traits (Figure 1).

In more detail, these four components are as follows:

d: Diversification or disparification is the rate of evolution in the broadest sense and depends on the values of the a, b, and c components (note that d might influence the other components as well;

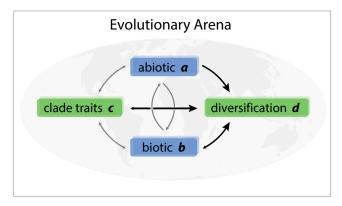


FIGURE 1 The Evolutionary Arena framework. The four components of the Evolutionary Arena (boxes) are illustrated with interactions (arrows) among the components, with those influencing diversification rates in larger, black arrows. We refer to the environment (abiotic [a] and the biotic [b] components; blue boxes) in combination with clade traits (c) and diversification/disparification rate (d) of an evolutionary lineage (green boxes) as the Evolutionary Arena. This framework is potentially dynamic, because interactions among the components allow for feedback, together shaping evolution. Note that, although all components can affect each other (positively or negatively; indicated by small and/or gray arrows), we focus here on the dependence of diversification on environmental (extrinsic biotic and abiotic) and clade-specific (intrinsic trait) factors

Figure 1). Here, d can be expressed by the rate of change in taxonomic diversity (number of species), interspecific morphological/ phenotypic disparity, DNA nucleotide diversity and genetic differentiation (e.g., functional variation of expressed genes or metabolites), physiological diversity (e.g., photosynthetic modes), or niche diversity (e.g., diversity of ecological niches occupied) and differentiation (e.g., rate of ecological expansion). This list is not exhaustive, and which expression of d is used depends on the question being investigated. The instantaneous rate of diversification, defined as speciation minus extinction per unit time (Nee et al., 1994), is the simplest expression of d and can be directly inferred from a dated species-level phylogeny (Magallón & Sanderson, 2001). Disparification can be measured, for example, by (relative) evolutionary rate estimates (Butler & King, 2004), the change in trait variance in a clade through time (Rolshausen, Davies, & Hendry, 2018), or by transition rates between discrete character states (Huelsenbeck, Nielsen, & Bollback, 2003). The diversification rate may be positive, resulting in an increase in diversity, or negative, resulting in a decrease in diversity.

a: Abiotic environment incorporates abiotic factors, such as climate, soil, habitat variables, or fragmentation of the species range. It can also include biotic elements, particularly with respect to their physical characteristics, such as vegetation types (which, as classes, cannot evolve). Component a can be measured as absolute values, for example, area or niche space, or as the variance in these across space and time, for example, variance in mean annual precipitation, in number of vegetation types or soil types, physiographic heterogeneity, and the functional and structural connectivity. Ideally, the

abiotic environment is described by processes that generate this environment, such as erosion or orogeny, or patterns of change, such as climate or vegetation change.

b: Biotic environment captures the interactions of the focal lineage with all other species (including species both within and outside the clade and also including trophic interactions). The interaction(s) can be, for example, mutualistic or commensalistic (e.g., pollinators or dispersers, interspecific facilitation, or mycorrhiza), antagonistic (e.g., herbivores, diseases, interspecific competition, or parasites), or genetic (e.g., hybridization/introgression and horizontal gene transfer). Note, however, that the capacity to hybridize may be treated as a trait, and so categorized under c. These biotic interactions can also be indirect, if seen as part of the extended phenotype of the focal lineage (e.g., habitat modification such as niche construction, or grasslands increasing fire frequency, or stoichiometric needs of organisms modifying available resources; Jentsch & White, 2019). There is a rich theory surrounding biotic interactions (e.g., the macroevolutionary Red Queen hypothesis [Benton, 2009; see also Van Valen, 1973], niche construction [Laland, Matthews, & Feldman, 2016]) suggesting they can have a powerful influence on diversification rates. However, the biotic environment is complex; quantifying and including it in comparative analyses is a challenging task (Harmon et al., 2019). Indeed, recent studies indicate that interlineage competition (e.g., Pires, Silvestro, & Quental, 2017; Silvestro, Antonelli, Salamin, & Quental, 2015) or interactions with possible dispersal agents (Onstein et al., 2018) may modulate diversification

c: Clade-specific traits include the phenotypic characteristics of the focal species or lineage. Included here are, among others, physiological characteristics (e.g., variation in photosynthetic mode), anatomical or morphological traits, life-history strategies, pollination strategies, and dispersal modes. Clade-specific traits are part of the phenotype and can be labile or phylogenetically conserved. This is illustrated by the remarkable floral variation in the orchid genus Disa (Johnson, Linder, & Steiner, 1998), and the impact of a lack of floral morphology variation on diversification in the oil-bee-pollinated Malpighiaceae (Davis et al., 2014). The phenotype (or the extended phenotype) is a manifestation, or function, of the genome (via the genotype-phenotype map, inasmuch as this is independent of the environment), or genome diversity (e.g., structural variation such as ploidy-level variation, variation in genome size, or DNA nucleotide sequence variation) within the focal group. Therefore, this parameter should ultimately be genetically measurable.

# 2.2 | Extended properties

The  $d \sim a, b, c$  formulation of the EvA framework is general because it is simple and all-encompassing. The key challenge faced in studies addressing evolutionary radiations is to disentangle the effects of the different components at different moments in time. The ultimate in understanding radiations and evolutionary stasis would be

the joint estimation of all components at all times, but we cannot analyze an infinite number of variables. On the other hand, studies sometimes assign an increase or decrease of diversification to particular factors that happen to have been investigated and quantified, disregarding the possible effects of other factors that may be driving or constraining diversification. We argue that the complete EvA, as expressed by the abiotic and biotic environment, as well as the traits of organisms, should be considered when attempting to explain variation in diversification rates. Not only does this ensure that all relevant factors are taken into account, but the same set of components are considered in all analyses. In this way, the EvA framework can provide new insights by comparing diversification between clades directly.

To make EvA operational requires parameterizing it appropriately, which means making it more specific and detailed. Here, we describe four simple extensions to illustrate how the EvA framework can be enriched by more properties to provide insights into different hypotheses in evolutionary diversification. We end this section by outlining general analytical approaches and possibilities for null hypothesis formulation.

### 2.2.1 | Direction of effects

The three components a, b, and c can have a significant positive (+) or negative (-) effect on d, thus causing the diversification rate to increase or decrease, or even show a false absence of change as the summed end result of the three. This process of "nullification," or less increase or decrease than expected, is sometimes ignored and interpreted as a lack of power by the factors influencing diversification. Statistical approaches comparing different systems could provide insights in cases in which diversification rates are higher or lower than expected.

### 2.2.2 | Complex conditions

The framework can be expanded to include any set of variables per component. For example, the abiotic environment could be described by climatic factors such as mean annual precipitation and temperature, and by disturbance factors such as fire frequency. The set of variables selected depends on the hypothesis being tested. If, for example, the hypothesis is that d is related to the total variance in the abiotic environment a, then  $a = \sum_{i=1}^n a_i$ , where  $a_i$  is the i<sup>th</sup> variable of a (up to the last variable  $a_n$ ) given as a measure of variance. Thus, the abiotic environment a (as well as the other components in EvA) can be decomposed into diverse measures.

### 2.2.3 | Rate shifts

Explanations for shifts in diversification rates can be sought by testing for changes in the EvA component values. This can be done by

including initial values at time t (ancestral) and the values after a time interval  $\Delta t$  (derived), for example, at time  $t+\Delta t$  after an event:  $\Delta d = (a,b,c)_{t+\Delta t} - (a,b,c)_t$  or simply  $\Delta d \sim \Delta a$ ,  $\Delta b,\Delta c$ . If we, for example, hypothesize that geographic movement to a new region is a key event, the condition of a varies between t and  $t+\Delta t$ .

## 2.2.4 | Interaction of components

We can incorporate interactions between components, such as ac, bc, or abc: d ~ a,b,c,ab,ac,bc,abc. This allows us to analyze context dependence: whether the single components or the interactions among them modulate the diversification rate, that is, driving or constraining the evolution of diversity. Such interactions can be exemplified by ecosystem engineers modifying disturbance regimes (Jentsch & White, 2019), such as impacts of grass invasion on forests increasing fire frequency and ultimately transforming the environment (Beerling & Osborne, 2006; Bond, Woodward, & Midgley, 2005). Similar interactions (or transformations) have been proposed for changes in fruit size (component c) as consequences of mega-herbivore extinctions (component b) and climate change (component a; Onstein et al., 2018). A further dynamic factor is provided by interactions between the diversification rate (d) and the predictor variables (a, b, c). Such feedback mechanisms can broadly be summarized by the concept of niche construction (Laland et al., 2016), and are exemplified by the "Viking syndrome" described in reference to grasses (Linder, Lehmann, Archibald, Osborne, & Richardson, 2018). The latter proposes that global grass success (in species richness, environmental range, ecological dominance, and geographical distribution) is due to the high invasiveness of grasses, which results from their high rate of dispersal, effective establishment, ecological flexibility and disturbance tolerance (all component c), and ability to transform environments by increasing the frequency of fire (component a) and the density of grazers (component b). These scenarios describe feedback systems where through increased diversity and dominance, the diversifying clade increasingly modifies the abiotic and biotic environment.

# 2.3 | Analytical approaches

The EvA framework can facilitate the direct testing of competing hypotheses about the diversification of a group, using standard model selection approaches (e.g., likelihood ratio tests for nested models, AIC, or Bayes factors; Burnham & Anderson, 2002). Phylogenetic pseudoreplication (Maddison & FitzJohn, 2015), which describes the nonindependence of, or the autocorrelation among, species' traits due to shared ancestry, is a basic property of comparative analyses (Felsenstein, 1985). Phylogenetically independent contrasts (PIC; Felsenstein, 1985) and phylogenetic generalized least squares (PGLS; Grafen, 1989; Martins & Hansen, 1997) are methods for analyzing comparative phylogenetic data by accounting for the covariances between traits resulting from shared phylogenetic history (Pennell & Harmon, 2013). These methods may be generally useful for

exploring the relationships between components in the EvA framework. Although both methods can be thought of as "analogous to data transformations made to better approximate the assumptions of standard statistical tests" (Huey, Garland, & Turelli, 2019, p 762), they, as well as most other phylogenetic comparative methods (but see Rolshausen et al., 2018), implicitly assume a specific process underlying character state change along the evolutionary lineage (i.e., a model of character evolution such as Brownian motion; Boucher, Demery, Conti, Harmon, & Uyeda, 2018). The appropriate data transformation model in relation to the hypothesis being tested is a nontrivial question in comparative analyses (Uyeda, Zenil-Ferguson, & Pennell, 2018); graphical models depicting hypothesized causal links (Höhna et al., 2014) can help here. On the other hand, the case of a singular, unreplicated event in the evolutionary history of a lineage challenges the statistical power of comparative phylogenetic methods (Maddison & FitzJohn, 2015). An approach to overcome this limitation might be the combined application of hypothesis testing and exploratory methods ("phylogenetic natural history") as outlined by Uyeda et al. (2018).

Associations between diversification rates and the other components in the EvA framework can be tested using state-dependent speciation and extinction (SSE) models (such as BiSSE): a birth-death process where the diversification rates depend on the state of an evolving (binary) character (Maddison, Midford, & Otto, 2007), given a phylogeny and trait data. For complex components, the multistate SSE (MuSSE) model can be applied to accommodate several qualitative character states, or multiple (binary state) characters following Pagel (1994) for state recoding (FitzJohn, 2012). Although SSE model extensions for quantitative characters (QuaSSE; FitzJohn, 2010) and geographic range evolution (GeoSSE; Goldberg, Lancaster, & Ree, 2011) (to name just a few; for a critical introduction to SSE models, see O'Meara & Beaulieu, 2016) have been developed, in the SSE model family none is currently available for the likelihood calculation of a model considering both quantitative and qualitative variables (but see Felsenstein, 2012; Revell, 2014). Nor do current SSE models allow the analysis of interactions, and so context-dependent radiations. This situation could be common under the EvA framework and represents a priority for method development.

Comparing a biologically meaningful and appropriately complex null hypothesis to the goodness-of-fit of alternative (H1) models is essential for detecting whether a character state-dependent model can explain more of the observed variation than could be expected under random diversification rates (Caetano, O'Meara, & Beaulieu, 2018). It has, for example, been shown for SSE models that the variation in the diversification rate observed in a phylogenetic tree is not necessarily explained by the focal factor (character) under study (Rabosky & Goldberg, 2015). False positives can potentially result because the null hypotheses did not account for the possibility that diversification rates can be "independent of the character but not constant through time" (Harmon, 2018, p 215). Hidden state model (HSM) approaches (Beaulieu & O'Meara, 2016; Beaulieu, O'Meara, & Donoghue, 2013; Caetano et al., 2018; Marazzi et al., 2012), which incorporate unobserved ("hidden") factors as

6169

model parameters equivalent to observed ones, offer a solution to this problem. Comparing goodness-of-fit between "hidden state" null models and those representing the focal factor(s) provides appropriately complex null hypotheses that can be used for testing differently parameterized EvA models, and thereby allows identification of "the meaningful impact of [the] suspected 'driver[s]' of diversification" (Caetano et al., 2018, p 2,308).

# 3 | ADVANTAGES OF THE EVOLUTIONARY ARENA FRAMEWORK

The Evolutionary Arena framework does not contribute any new concepts or terms but is built on the concepts developed over the past few decades, reviewed above (section "1.2 Drivers of evolutionary radiations"). However, what is still lacking is, as noted by Donoghue and Sanderson (2015), a single, simple formula with which to develop convincing hypotheses of the drivers of evolutionary rate changes. This we attempt to provide with EvA. The basic four components—diversification/disparification, clade-specific intrinsic traits, and extrinsic abiotic and biotic factors-and their interactions can be compared between systems to gain more general insights into the factors that underpin evolutionary diversification. Considering all four components together in a single framework fosters a holistic approach. EvA consequently incorporates the full complexity of triggers, synnovations, and confluences associated with evolutionary radiations (Bouchenak-Khelladi et al., 2015; Donoghue & Sanderson, 2015). This facilitates comparative analyses of evolutionary radiations, or evolutionary stasis and decline, using phylogenetic comparative methods. This is possible because d can be positive or negative/smaller, so the correlates (e.g., a x c in EvA) of diversification increase or decrease (e.g., density-dependent slowdowns) can be sought. EvA does not present any new analytical methods, and analyses within this framework can be done using existing packages and software (it may also indicate priorities for method development). Particularly important is the central notion that no single factor is a sufficient explanation for an evolutionary rate change, but that the interaction between external and internal factors results in shifts in diversification and/or disparification rates (Givnish, 2015). Overall, there are three heuristic advantages to couching evolutionary radiation studies in the EvA framework:

Firstly, this framework, similar to a model, predicts which factors may be drivers of evolutionary radiations. This reduces the risk of missing important drivers, and so stimulates the development of comprehensive models, rather than the simple exploration of the effect of a factor on diversification rates. In addition, it encourages taking recent advances in understanding context dependence into account.

Secondly, this framework is readily quantified, for example, as a regression model. Quantification both facilitates and encourages data transparency (i.e., what datasets are used, and how these data are transformed). This transparency becomes more important as the model is expanded to reflect the complexity of the predictor factors.

Thirdly, it provides a single, general framework within which to analyze all or any evolutionary radiations. The framework can be applied to any biological organisms, geographical regions, or ecosystems. This facilitates the comparison among taxa and regions as to the processes underlying diversification, even if the studies were by different people. This will ease the progression from case studies to general syntheses.

### 4 | CASE STUDY: CONIFERS

We use a case study of conifer radiation to illustrate EvA implementation and component quantification. In contrast to the conceptual simplicity of the framework, obtaining data for all components across multiple lineages can be challenging, although well-developed phylogenies over a wide range of taxa are increasingly available. Here. we use published data on 455 conifer species (Larcombe, Jordan, Bryant, & Higgins, 2018) that enable parameterization of the  $d \sim a,b,c$ framework. The conifers provide an excellent study clade for comparative analysis: The lineage is rich in species grouped into welldefined clades, geographically widespread, and well studied with excellent distribution data (Farjon, 2018). Although conifers originated ca. 300 million years (Ma) ago, with the main clades thought to have diverged between the early Triassic (ca. 240 Ma) and mid-Cretaceous (ca. 100 Ma), most modern species arose in the Neogene or Quaternary (23 Ma-present; Leslie et al., 2012). We used the dated phylogeny of Leslie et al. (2012; inferred from a Bayesian analysis assuming an uncorrelated lognormal clock model, based on two nuclear and two plastid genes, and calibrated with 16 fossils) to define 70 reciprocally monophyletic or single-species groups, using a stem age cutoff at 33.9 Ma (the Eocene/Oligocene boundary) in order to focus on the variables which could explain Neogene-Quaternary diversification rate variation (Larcombe et al., 2018). Forty-one of these groups have more than one species, the most species-rich 52 species, and range in age from 34 to 146 Ma.

The factors that contribute to a, b and c in the conifers model were derived from the output of a process-based niche model (Larcombe et al., 2018). This niche modeling method is described in detail in Higgins et al. (2012) and is based on a mechanistic model of plant growth, the "Thornley transport-resistance" model, which models resource acquisition, transport, and allocation between roots and shoots, based on environmental information extracted from species distribution data. This produces two types of information for each species: (i) estimates of the geographic distribution of the potential niche of each species (i.e., a species distribution model [SDM]); and (ii) estimates of the physiological parameters that describe the niche of each species (Higgins et al., 2012). We used these metrics, and occurrence data and species richness per clade to parameterize  $d \sim a,b,c$  as follows (note that all four factors are values for the 41 multispecies clades, not for the constituent species individually; Larcombe et al., 2018):

d = the diversification rates for each clade: calculated using the method-of-moments estimator of Magallón and Sanderson (2001) as

 $r_s = \frac{1}{t} \ln [n(1-\epsilon) + \epsilon]$ , where  $r_s$  is the net diversification rate assuming a relative extinction fraction  $\epsilon = 0.9$ , n the number of extant species, and t the stem age of the clade.

a = abiotic environment, quantified by the clade's potentially suitable area size: the projected geographical range reflecting the potential niche of all species within the clades. This is calculated per clade as the number of ¼° grid cells across the globe that at least one species of the clade can occupy, based on the physiological SDM and corrected for clade species numbers (i.e., rarefied to the clade with the lowest diversity to remove sampling effects; Larcombe et al., 2018). This means that if the score is small, the niche size of a clade is expected to be narrow, and if the score is large, the niche size of the clade is large so that the clade comprises ecologically more generalist species or the species in the clade might be specialized but different from one another. Despite its simplifying assumptions about the spatial distribution of environmental variation (some types of environment are more common than others), this clade-wise suitable area size is an appealing measure of a because it approximates the potential niche, consequently biotic interactions and effects of traits can be estimated separately. Figure 2 shows the combined potential niche for all 455 species in the dataset, that is, the abiotic arena of the conifers.

b = competitive interactions estimated at the species level: We determine the expected competition for each species with all members within its clade (one of the 41 clades defined above) as the product of niche and geographic overlap between species. The metric underestimates competition because it excludes competitive processes with other clades and other indirect competitive processes (see discussion in Larcombe et al., 2018). Geographic overlap is estimated based on the occurrence data. Niche overlap between each species pair was calculated using Schoener's niche overlap metric D (Schoener, 1968) based on the potential distributions from the SDM analysis. We then scaled these two numbers to range from 0 to 1

for each species pair and multiplied them to provide a competition index (Larcombe et al., 2018). This means that if either score is zero, the competition score is zero, and if they have the same (potential) niche and the same (realized) range, then the competition score is 1. The species-level estimates were averaged to provide a clade-level competition score.

c = clade-specific rate of niche evolution: We used eleven physiological traits (see Figure 6 in Larcombe et al., 2018) that were identified as being most important for defining the overall niche space of conifers (Larcombe et al., 2018). Although an effectively limitless number of physiological traits could be defined, our method provides an objective selection criterion of ecologically appropriate measures. These eleven traits were fitted together in a multivariate Brownian motion model of evolution (Butler & King, 2004) on the conifer phylogeny of Leslie et al. (2012), and the diagonal elements of the resulting variance—covariance matrix for the species traits represent the phylogenetic rate of evolution (O'Meara, Ané, Sanderson, & Wainwright, 2006). These were summed and scaled to provide a multidimensional clade-level niche evolution rate.

Our expectation is that conifer diversification rates (d) are positively affected by the available abiotic environment (a) and the rate of niche evolution (c), and negatively by interspecific competition (b). We fitted the conifers EvA model  $\sqrt{d} \sim \ln(a) + b + \ln(c)$  by means of phylogenetic generalized least squares (PGLS), controlling for the nonindependence between cases resulting from phylogenetic structure in the data using the R v3.5.3 (R Core Team, 2013) library "phylolm" v2.6 (Ho & Ané, 2014). Note that the variables a, c and d were transformed to reduce skewness in the data. PGLS estimates the regression parameters of all variables (the scaled variables used to parameterize the components of EvA), adjusted for the phylogenetic signal in the model residuals. We accessed the standardized coefficients and calculated the variance explained by the full model

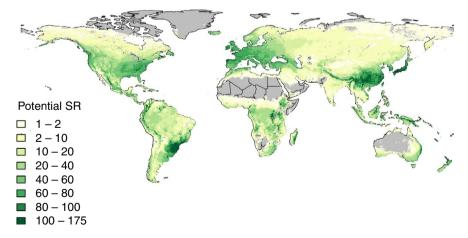


FIGURE 2 Projected potential species richness (SR) of conifers representing their abiotic arena. The abiotic arena of conifers is defined by geographic locations (quarter degree grid cells) that can support one or more of the 455 conifer species, based on projections from the process-based physiological niche model (approximating the fundamental conifer niche). The projected potential SR (yellow-green shading) highlights areas that are suitable for conifer species. The abiotic arena alone does not always predict patterns of conifer diversity. For example, the eastern Congo is predicted to be climatically suitable for many species but has relatively low conifer diversity (Farjon, 2018). It is likely that clade-specific traits (c) and biotic interactions (b) limit the diversity in certain regions (see main text)

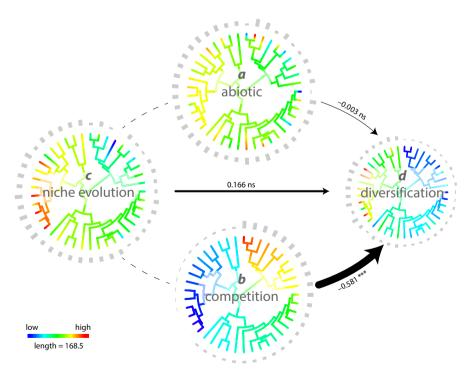
using the coefficient of determination ( $R^2$ ) to measure goodness-of-fit, and also assessing partial  $r^2$  (variance explained per predictor variable a, b, and c) using the R library "rr2" v1.0.1 (Ives, 2019; Ives & Li, 2018). R scripts are available in Dryad (Nürk, Linder, et al., 2019).

The full model accounted for 64% of the variation in diversification rates among the conifer clades (adjusted  $R^2$  = 0.638). The predictor variables a, b, and c in the conifer EvA model differentially contributed to explaining d (Table 1). Against our expectations, the abiotic environment of clades (a) showed no relationship to diversification rate (slope -0.003, p = .89), neither did the rate of niche evolution (c; slope 0.166, p = .36). Contrarily, competitive interactions (b) between the species in a clade indicated a significant negative relationship to diversification (slope -0.581, p < .001), supporting our expectation (Figure 3).

**TABLE 1** Estimated effects of abiotic environment (a), competitive interactions (b), and rate of niche evolution (c), on net diversification rate  $r_{\varepsilon}$  (d) across the conifer clades (samples size n = 41)

The significantly negative effect of competition ( $\emph{b}$ ) on diversifica-
tion ( $\emph{d}$ ) indicates higher diversification rates in clades where compe-
tition among species is low. This result is consistent with the concept $% \left( 1\right) =\left( 1\right) \left( 1\right) \left($
of diversity-dependent diversification (Foote, 2000; Rabosky, 2013)
and suggests that diversity-dependent relationships are more im-
portant among the conifers in regulating diversification rate than
potential area size (a) or rates of physiological trait evolution (niche
evolution; $c$ ). However, the rates of niche evolution ( $c$ ) among the
conifer clades show a very similar, although inverse, pattern to that $% \left( 1\right) =\left( 1\right) \left( 1$
of competition (b) (Figure 3). Estimates of a model accounting for in-
teractions among predictor variables (results not shown due to lack $% \left\{ 1\right\} =\left\{ 1\right\}$
of statistical power using $n$ = 41; see R scripts in Nürk, Linder, et al.,
2019) indicated that the two-way interaction $\mathit{b:c}$ (competition inter-
acting with rate of niche evolution) influenced diversification in the $% \left( 1\right) =\left( 1\right) \left( $
conifers, in line with findings by Larcombe et al. (2018), who showed $$

Source	Slope	SE	t Value	р	Partial $r^2$
Abiotic environment (a)	-0.003	0.148	-0.018	.985	0.000
Competition (b)	-0.581	0.127	4.563	<.001	0.360
Rate of niche evolution (c)	0.166	0.181	0.919	.364	0.022
(Intercept)	0.601	0.160	3.761	<.001	-



**FIGURE 3** Quantified EvA model for the conifers. Colored trees illustrate the distribution of abiotic environment (a), competitive interactions (b), rate of niche evolution (c), and diversification rates (d) across the conifer phylogeny with bars at tips detailing the values per clade and variable. The estimated effects on net diversification rates  $r_e$  are indicated by arrows scaled to the standardized coefficients (slopes) also showing significant levels (ns, nonsignificant; \*\*\*, p < .001). Colors on branches are rate estimates (obtained using the fastAnc function in the R package phytools; Revell, 2012; see R scripts in Nürk, Linder, et al., 2019) and illustrate parameter distribution on the tree. When competition among species is low and the rate of niche evolution in a clade is pronounced, the diversification rate of that clade accelerates

that conifer evolution is jointly shaped by bounded and unbounded evolutionary processes (e.g., Harmon & Harrison, 2015). The two-way interaction *b:c* may enhance or relax diversity-dependent processes so as to promote or constrain diversification (Larcombe et al., 2018). This is also consistent with the concept that spatial (or temporal) variation in trait disparity can result in variation in competitive pressure (Marshall & Quental, 2016; McPeek, 2008). The interaction of competition and rate of niche evolution suggests that the fastest diversification in conifers is found when competition is low (increased ecological opportunity), which could be the result of fast trait/niche evolution (high adaptability of the lineage).

The case presented here shows the potential to infer general patterns using the EvA framework. However, it is in no way a full exploration of the approach, and more sophisticated analyses are likely to prove more informative. For example, our analysis assumes that rates for d, b, and c are fixed within the 41 clades, which is an oversimplification. It could be interesting to repeat the analysis using species instead of clades, as this allows us to account for phylogenetic structure within the clades, ecologically highly variable species, and diversification stasis. However, there are issues interpreting tip-diversification rates (Title & Rabosky, 2019). Methods are available to reconstruct ancestral sympatry and infer the effect of competition on trait divergence and lineage diversification (Aristide & Morlon, 2019; Harmon et al., 2019). Methods that reconstruct and evolve ancestral states along phylogenies for a, b, and c, are also appealing (Uyeda et al., 2018), and with increasing complexity of the EvA model, approaches such as hidden states will be important for rigorous testing against equivalently complex null hypotheses (Caetano et al., 2018). This illustrates the value of EvA in making data assumptions explicit.

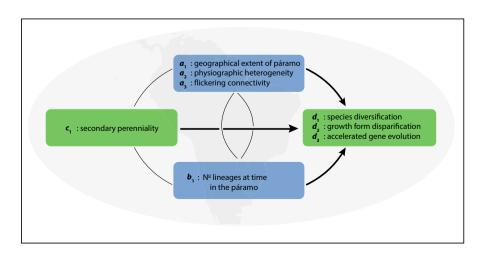
### 5 | CONCEPTUAL EXAMPLES

## 5.1 | Lupinus continental radiation

Among the most intensively investigated radiations are several in the tropical alpine environments of the high-elevation Andean grasslands. These environments emerged as a result of the most recent

Pliocene uplift of the Northern Andes, and consequently, the radiations themselves are largely confined to the Pleistocene (Hughes & Atchison, 2015; Luebert & Weigend, 2014). These are exemplified by the diversification of c. 85 species of Lupinus L. (lupines, atmospheric nitrogen-fixing Leguminosae) within the last 1.2-3.5 Ma. The Andean Lupinus radiation has been attributed to a combination of intrinsic evolutionary (trait) innovation and extrinsic ecological opportunity (Hughes & Atchison, 2015). The shift from an annual to a perennial life history (i.e., evolution of a clade-specific phenotype = c in EvA; Figure 4) is hypothesized to have acted as a key innovation facilitating occupation of mesic montane habitats (Drummond, Eastwood, Miotto, & Hughes, 2012), also enabling accelerated disparification of plant growth forms in the Andes (Nürk, Atchison, et al., 2019). This is because perennials have different cold tolerance strategies than annuals, underpinning their adaptation to high-elevation ecosystems, and a fundamentally greater potential growth-form disparity than annuals (Nürk, Atchison, et al., 2019; Ogburn & Edwards, 2015). At the same time, extrinsic ecological opportunities for diversification were available in the island-like high-elevation habitats that emerged during the last few million years due to Andean uplift and cooling of global temperatures (i.e., abiotic factors = a in EvA), prompting Hughes and Eastwood (2006) to refer to the Andean Lupinus clade as an example of "island-like radiation on a continental scale." In this example, the evolution of secondary perenniality, the shift from lowland to montane habitats, and the primary shift to higher rates of species diversification all coincide on the same branch of the phylogeny, presenting an example of a "key confluence" sensu Donoghue and Sanderson (2015). In the Andean Lupinus clade, d has been estimated as the rate of species diversification (Drummond et al., 2012), disparification of plant growth forms (Nürk, Atchison, et al., 2019), and coding DNA sequence evolution (Nevado, Atchison, Hughes, & Filatov, 2016). All of these estimates of d show accelerated rates across the western New World montane radiation when compared to the earlier diverging lineages of more slowly diversifying lowland western New World Lupinus

Lupinus thus provides an apparently straightforward example of a confluence of intrinsic innovation and extrinsic opportunity as the trigger for accelerated diversification of species and disparification



**FIGURE 4** The EvA model for *Lupinus*:  $(a_1, a_2, a_3) \sim (a_1, a_2, a_3)$ ,  $b_1, c_1$ . Note that rates of growth-form disparification and accelerated gene evolution can influence diversification rates; consequently, the grouping of variables as the components of the EvA framework depends on the questions being investigated

6173

of plant growth forms. This explanation assumes that ecological opportunity presented by empty sky island habitats and the means to take advantage of those opportunities (secondary perenniality) are driving diversification. However, treating the biotic environment (*b* in EvA) as zero, or empty of competition is clearly an oversimplification, given that there were apparently many plant radiations playing out during the Pleistocene across the high-elevation Andean grasslands, presumably in parallel with each other (Luebert & Weigend, 2014). The detailed order of timing of these radiations and their interactions remain unknown, just as interactions among sympatric and more or less contemporaneous radiations have been difficult to tease out more generally (Tanentzap et al., 2015). The EvA framework draws attention to the fact that biotic factors have not been critically investigated beyond the simple idea of lack of competition in the newly emerged tropical alpine sky island habitat (Figure 4).

A more detailed analysis might indicate what factors of these high-elevation habitats are important for the observed high rates of diversification. Indeed, it is aspects of the abiotic environment that are most often put forward as the central explanation for the numerous rapid recent radiations in the high-elevation Andean grassland. Foremost among these aspects are (i) the large continental-scale extent of the high-elevation Andes; (ii) the extreme physiographic heterogeneity; and (iii) the rapid fluctuation in the extent and connectivity between the north Andean alpine sky islands (páramo) during the Pleistocene glacial-interglacial climate cycles. Physiographic heterogeneity of the Andes, spanning steep and extended environmental gradients (e.g., temperature and rainfall), has long been considered as a key factor driving Andean radiations (Hughes & Eastwood, 2006) and indeed of diversification more generally (e.g., Rangel et al., 2018). It has also long been recognized that the area and connectivity of the high-elevation Andean grasslands have varied dramatically through the Pleistocene due to elevational shifts in vegetation zones and species distributions imposed by glacial-interglacial periods. However, it is only recently that area and connectivity have been modeled and quantified in sufficient detail through the Pleistocene (Flantua et al., 2019) to assess the potential of such an alpine "flickering connectivity system" (Flantua & Hooghiemstra, 2018) to further enhance diversification (e.g., Nevado et al., 2016). Such models demonstrate the need to quantify attributes of the abiotic environment through time as well as the potential of such time-dependent models to make more realistic estimates of the impact on diversification rates (d in EvA).

Considering the Andean *Lupinus* radiation in light of the EvA framework highlights the lack of knowledge of the biotic interactions involved. This illuminates that explanations using only the abiotic environment and intrinsic traits may be incomplete. Using the EvA framework suggests new research questions.

### 5.2 | Island radiations

Volcanic islands that arise de novo on the oceanic crust show a typical life cycle. In contrast to islands on the continental shelf, oceanic

islands emerge following a volcanic eruption, grow rapidly in area and elevation, and then erode down to the sea level over 5 to 30 million years, depending on the substrate and climatic conditions. Even though oceanic islands may show a flickering connectivity effect as a result of Pleistocene climate fluctuations (e.g., lower sea levels would have resulted in larger islands areas leaving an imprint on current biodiversity; Weigelt et al., 2016), we here focus on the entire oceanic island life cycle (Borregaard et al., 2017; Whittaker, Triantis, & Ladle, 2008). At this scale, island ontogeny can be considered unimodal in its key properties, and so differs from a flickering model as described for terrestrial high mountains (Flantua & Hooghiemstra, 2018; Flantua et al., 2019), which is multimodal. The island life cycle is an ontogenetic geomorphological trajectory of area, elevation, and habitat diversity—from island birth, through maturity, until island submergence. Consequently, this can be analyzed as a continuous time series. The potential effects of this ontogeny on evolutionary processes have been described in the general dynamic model of island biogeography (Whittaker et al., 2008), which provides a temporal framework for variations in island features (Lim & Marshall, 2017) such as area, topographic complexity, isolation, and habitat diversity (a in EvA; Figure 5). The model has already been implemented using quantitative methods (Borregaard, Matthews, & Whittaker, 2016; Valente, Etienne, & Phillimore, 2014) and therefore can define the temporal dimension of the abiotic arena in an insular context (Figure 5).

In the EvA framework, oceanic islands offer a convenient conceptual aspect, in that the abiotic, geographical component (a in EvA), the island or archipelago, has discrete boundaries. While many classic studies have analyzed insular diversification and disparification (d in EvA) in single monophyletic radiations (e.g., Hawaiian silverswords, Baldwin & Sanderson, 1998; Madagascan vangas, Jønsson et al., 2012), a potential of islands is that entire communities resulting from multiple colonizations of the same island can be studied simultaneously, because the abiotic environment is the same for all included taxa with similar dispersal capacity. For instance, by including all terrestrial birds of the Galápagos islands in the same model, Valente, Phillimore, and Etienne (2015) showed that Darwin's finches have statistically exceptional rates of species diversification (i.e., significantly different from the "background" rates of all terrestrial Galápagos birds). The effect of the phenotype (c in EvA; Figure 5) can be considered on a lineage-specific basis (e.g., Givnish et al., 2009) or, potentially, using a community-level multilineage approach, where the effects of given traits are assessed across multiple insular radiations within the same EvA model. Regarding the effect of the biotic interactions on islands (b in EvA), it needs to be considered that in most cases, there are precursors to current-day islands that have been eroded to the Pleistocene sea level and are now submerged as guyot seamounts. These previous islands may explain the fact that the evolutionary age of lineages can be older than the respective island where they are endemic today (Pillon & Buerki, 2017). Also, while methods for assessing diversity-dependent effects within single lineages already exist (Rabosky & Glor, 2010; Valente

**FIGURE 5** The EvA model for island radiations:  $(d_1, d_2) \sim (a_1, a_2, a_3)$ ,  $b_1, c_1$ . Island ontogeny describes the typical life cycle of oceanic islands; isolation the degree of isolation of the insular system (e.g., distance from the continent); geographical fragmentation could be the number of islands (if dealing with an archipelago). Incorporating the lineage-specific traits is complex, as several independent lineages may be involved. Trait disparification is particularly interesting in islands, for example, Hawaiian honeycreepers and silverswords

et al., 2015), we currently lack an approach for testing how the interaction of habitat heterogeneity, island size, and present diversity can affect all lineages on an island-wide basis.

EvA provides a heuristic framework for the integration of time-dependent model and multiclade analyses. Once several analyses of clades or archipelagos are available in this framework, it should be possible to combine them to develop a single model for the evolution of diversity within island systems. Furthermore, island disparification and diversification can be compared using the same analytical framework, allowing us to test the hypothesis that they respond to the same factors. The simple EvA framework makes explicit these research questions.

### 5.3 | Ophrys biotically driven radiation

It is thought that biotic interactions have been a dominant driver of the radiation of the Mediterranean orchid genus *Ophrys* L., which has produced two parallel adaptive radiations within the last ~ 1 Ma. Both of these radiations are characterized by a shift to (mostly) *Andrena* Fabricius solitary bees as highly specific pollinator species, and by rapid disparification of flowers (Breitkopf, Onstein, Cafasso, Schlüter, & Cozzolino, 2015; Paulus & Gack, 1990). In this system, pollinators (*b* in EvA) mediate strong reproductive isolation in the absence of any measurable postpollination barriers to gene flow among closely related species (Sedeek et al., 2014; Xu et al., 2011). Consequently, pollinators may drive speciation in these two parallel radiations.

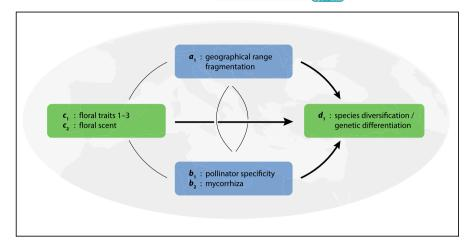
The high specificity of the pollinators in the *Ophrys* system is due to the plants' chemical mimicry of the pollinator females' sex pheromones (i.e., phenotypic traits), which is predominantly mediated by alkenes (Schiestl et al., 1999; Xu, Schlüter, Grossniklaus, & Schiestl, 2012). A simple genetic basis underlies alkene biosynthesis, with only two loci being sufficient to completely change the pollinator-important alkene double-bond profile sensed by insects (Schlüter et al., 2011; Sedeek et al., 2016). Selection on alkene

composition, and on loci putatively involved in their biosynthesis (*c* in EvA), is in stark contrast to the rest of the loci in the genome, where abundant polymorphisms are shared across closely related species (Sedeek et al., 2014). Simulations suggest that this simple trait architecture could lead to rapid pollinator-driven divergence (Xu & Schlüter, 2015). Overall, the available data suggest that, given the trait architecture of pollinator attraction, pollinators may be a key factor driving the *Ophrys* radiations (Figure 6). However, the relative importance of other factors remains unknown. For example, what is the potential contribution to phenotypic variation (i.e., disparification; *d* in EvA) attributable to the highly heterogeneous (dynamic) abiotic environment (*a* in EvA) providing habitats for plants and pollinators (*b* in EvA) during the last million years?

Potentially, proxies for all components are measurable here. Due to the extensive amount of allele sharing, and gene coalescence times frequently predating "speciation" times (establishment of reproductive barriers), diversification among very recent groups of Ophrys may best be assessed not by phylogenetic means, but by within-group pairwise estimates among closely related species, either in terms of genetic differentiation (e.g.,  $F_{ST}$ ) or phenotypic measurements (d in EvA). Among the abiotic measurables (a in EvA) would be estimates of habitat fragmentation (also, e.g., estimates from biogeographic and niche modeling approaches) over the estimated age of target clades/ species groups. Biotic interactions (b in EvA) can be represented as matrices of interactions at varying levels; in its simplest form, orchid species vs. pollinator species. Due to the occurrence of (i) parallel use of the same pollinators in different lineages and (ii) repeated use of the same pollinators by allopatric orchid species, such an interaction matrix could initially take the shape of a variance-covariance matrix as in comparative analyses (O'Meara, 2012). Since the importance of different floral traits (including morphology and chemistry) for successful interaction with pollinators can be experimentally measured by quantifying insect responses (e.g., Xu et al., 2012), such an interaction matrix may eventually contain explicit likelihoods of plant/pollinator interactions (cf. pollination probabilities in Xu & Schlüter, 2015).

Open Access —WILEY

**FIGURE 6** The EvA model for Ophrys:  $d_1 \sim a_1$ ,  $b_1$ ,  $(c_1, c_2)$ . Floral traits  $(c_{1.1}$  geometry,  $c_{1.2}$  epidermis micromorphology, and  $c_{1.3}$  color and patterns), also including scent, are probably the most important regulators of the highly specific pollination system, but the role of mycorrhiza and geographical isolation on the Mediterranean islands is poorly understood



Clade-specific intrinsic effects essentially refer to the complexity of genetic/genomic change needed to effect a change in a relevant trait (*c* in EvA). This trait change would ideally be based upon mechanistic molecular knowledge that could then be quantified numerically. As a first step in this direction, it may be possible to construct a statistic that summarizes trait–gene associations derived from genomic/transcriptomic data on gene polymorphisms and/or expression from phenotyped individuals. Overall, although the data to formally test the components of the EvA framework in the *Ophrys* example are not yet collected, doing so seems at least theoretically straightforward.

EvA adds a comparative structure to the questions developed above. It may also provide a semantic to bridge micro- and macro-evolution in systems where investigations span different levels, from populations to species and clades.

### 6 | CONCLUSIONS

In this review, we synthesize the central concepts of the evolutionary diversification literature and present the Evolutionary Arena (EvA) framework, a heuristic for exploring the modulators of diversification rates, in terms of the (extrinsic) biotic and abiotic environment and the (intrinsic) traits of the focal lineage (Table 2); that is, we integrate three comprehensive classes of diversification rate

modulators. The framework encourages us to organize knowledge about the factors regulating evolutionary radiations, evolutionary stasis and evolutionary decline of lineages. It does so in a generalized framework and helps recognize missing information. Particularly in the exploratory phases of research, EvA may support the search for more complete explanations of diversification rate variation.

The framework is very flexible, facilitating the incorporation of detailed variables, interactions among the components, changes in the direction of effect of these components, and interpretation of phylogenetic conservatism and trait lability. EvA advocates a multivariate perspective on radiations and can be readily expanded to accommodate increasing levels of complexity, to test for the interactions among variables, or to rank variables according to their relative influence on diversification rates. Whether the specific results are tallied, or whether the predictors are collapsed, will most likely depend on the type of question being asked, and on the power available in the study system. EvA can be formulated as a hypothesis-testing framework to test whether the likelihood of observing the data under a favorite particular model provides better fit than an appropriate null model, or to compare models of varying complexity. The framework may be particularly useful in parameterizing data-rich, broadscale analyses comparing different systems, such as evolutionary radiations of clades across different regions, or between different clades within the same region, for example, the plant radiations

**TABLE 2** Summary of EvA components for the four examples detailed above: worldwide conifers (quantified), Andean *Lupinus*, island radiations, and Mediterranean *Ophrys* 

Case	d	а	ь	с
Conifers	Net diversification rate	Potential area size (0.001% $r^2$ )	Competition (36% $r^2$ )	Physiological traits (2.2% r <sup>2</sup> )
Lupinus	Speciation Growth-form disparification Genetic differentiation	Extent of páramo Physiographical heterogeneity Flickering connectivity	Low competition (?)	Secondary perenniality
Islands	Diversification Disparification	Island ontogeny Isolation Fragmentation	Competition for resources	Idiosyncratic (?)
Ophrys	Speciation/genetic differentiation	Fragmentation of range	Pollinators	Floral traits, esp. odors Genetic basis

in the north Andean páramos. Applying these analyses within the framework allows us to identify the important components that account for differences in diversification rates between clades and regions. The Evolutionary Arena framework thus encourages a more comparative approach to exploring phylogenetic and geographical variation in the correlates of speciation and extinction.

### 7 | GLOSSARY

**Adaptation**: a trait is an adaptation to a selective regime if it evolved in response to selection by that regime (Gould & Vrba, 1982).

Adaptive zone: a fitness peak in a set of related niches (the adaptive grid or macroevolutionary landscape) that a lineage occupies by virtue of a novel trait(s) that confer fitness in these niches.

Confluence: the sequential coming together of a set of traits (innovations and synnovations), environmental changes, and geographic movements along the branches of a phylogenetic tree (Donoghue & Sanderson, 2015).

**Disparification**: increase in trait variance in a clade through time, that is, increase in measurable phenotypic differences among taxa, where the traits in question may be morphological, anatomical, physiological, genetic, behavioral, etc. Disparification is a characteristic of adaptive radiation.

**Diversification**: increase in the taxonomic diversity in a clade through time. The diversification rate is defined as speciation *minus* extinction and can thus be negative.

**Ecological opportunity:** lineage-specific environmental conditions that contain both niche availability and niche discordance, favoring adaptation and promoting diversifying selection within the lineage (adapted from Wellborn & Langerhans, 2015).

**Exaptation:** a trait that has evolved under selection for one use and that is later useful for another usage (sometimes deceptively termed "pre-adaptation," adapted from de Vladar et al., 2017). The original definition of Gould and Vrba (1982) is as follows: "features that now enhance fitness but were not built by natural selection for their current role."

**Extrinsic factor**: environmental factors such as abiotic and biotic niche parameters, not inherited genetically by the focal lineage.

**Intrinsic factor**: phenotypic (morphological, physiological) or genetic trait(s), inherited by the focal lineage.

Key event: events that trigger a shift in diversification rates.

**Key innovation**: new trait which facilitates the occupation of a new adaptive zone, or which breaks an evolutionary constraint, that is, a "phenotype(s) that allowed a species to interact with the environment in a novel way" (Stroud & Losos, 2016, p. 508).

**Phenotype:** a set of features of an individual that stems from the interactions between genotype and environment.

Radiation: accelerated proliferation of species and/or phenotypes, in the sense of significant increase in the diversification and/or disparification rate compared to background rates (without a shift/significant rate increase, it is not a radiation but [background] diversification / disparification). Radiation (diversification / disparification)

can be combined with an epithet, such as adaptive, geographical, ecological, or genetical (gene flow) to further describe the nature of the evolutionary forces and situations (e.g., "sexual radiation" may refer to radiation driven by sexual selection, or "montane radiation" to radiation in mountains, "insular radiation" to radiations on islands, or simply "cichlid radiation" to refer to a certain lineage, etc.). We refer to biological radiation most generally as "evolutionary radiation" as the change in diversification / disparification rates has macroevolutionary consequences. In addition, there are two prominent concepts that refer to the process underlying the evolutionary radiations:

Adaptive radiation: proliferation of species driven by the evolution of phenotypic (ecological and/or morphological) diversity that can be linked to adaptation to an environment. The environment may act as a modulator, driving (potentially sympatric) speciation and/or slowing extinction.

Geographic radiation: proliferation of species driven by enhanced opportunities for allopatric speciation (reproductive isolation resulting from spatial barriers) in a particular region (modified from Simões et al., 2016). Also referred to as "nonadaptive radiation" (= geographic), or "climatic radiation" when differing climates are thought important. Note that the adaptive and geographic categories are simplified: Both adaptive and neutral processes likely play a role in modulating diversification rates in most radiations, but their relative contributions differ. For example, ecological factors may enhance the opportunity for reproductive isolation, and species divergence in adaptive radiations may additionally be promoted by spatial isolation (see main text, Drivers of evolutionary radiations).

**Synnovation**: interacting combination of traits with a particular consequence (Donoghue & Sanderson, 2015).

**Trait**: a heritable attribute of evolutionary lineages (genes, individuals, populations, species, clades) that can be observed.

Trigger: event or situation starting a radiation.

## **ACKNOWLEDGMENTS**

We especially thank Seraina Klopfstein, Susanne Renner, and Bob Ricklefs for discussions and important comments; Andreas Franzke for commenting on an earlier version of this manuscript; and Isabell Niclas, Stefan Pelka, and Bernhard Maier for their help during an ambulatory workshop meeting in August 2018 where the ideas presented here were discussed and developed, and which was supported by a WiN-UBT (Bayreuth) conference grant to NMN. REO acknowledges the support of the German Centre for Integrative Biodiversity Research (iDiv) Halle-Jena-Leipzig funded by the Deutsche Forschungsgemeinschaft (DFG, German Research Foundation)—FZT 118. SGAF acknowledges the ERC Advanced Grant 741413 Humans on Planet Earth (HOPE).

### **CONFLICT OF INTERESTS**

None declared.

### **AUTHOR CONTRIBUTIONS**

**Nicolai M. Nürk:** Conceptualization (lead); Formal analysis (supporting); Funding acquisition (lead); Project administration (lead);

Visualization (lead); Writing-original draft (lead); Writing-review & editing (lead). H. Peter Linder: Conceptualization (lead); Resources (supporting); Visualization (supporting); Writing-original draft (lead); Writing-review & editing (lead). Renske E. Onstein: Conceptualization (supporting); Formal analysis (lead); Writing-original draft (supporting); Writing-review & editing (supporting). Matthew J. Larcombe: Conceptualization (supporting); Formal analysis (lead); Resources (equal); Writing-original draft (supporting); Writing-review & editing (supporting). Colin E. Hughes: Conceptualization (supporting); Resources (equal); Writing-original draft (supporting); Writing-review & editing (supporting). Laura Piñeiro Fernández: Conceptualization (supporting); Resources (supporting); Writing-original draft (supporting); Writing-review & editing (supporting). Philipp M. Schlüter: Conceptualization (supporting); Resources (equal); Visualization (supporting); Writing-original draft (supporting); Writing-review & editing (supporting). Luis Valente: Conceptualization (supporting); Resources (equal); Writing-original draft (supporting); Writing-review & editing (supporting). Carl Beierkuhnlein: Conceptualization (supporting); Writing-original draft (supporting); Writing-review & editing (supporting). Vanessa Cutts: Conceptualization (supporting); Writing-original draft (supporting); Writing-review & editing (supporting). Michael J Donoghue: Conceptualization (supporting); Writing-original draft (supporting); Writing-review & editing (supporting). Erika J. Edwards: Conceptualization (supporting); Writing-original draft (supporting); Writing-review & editing (supporting). Richard Field: Conceptualization (supporting); Writing-original draft (supporting); Writing-review & editing (supporting). Suzette G.A. Flantua: Conceptualization (supporting); Writing-original draft (supporting); Writing-review & editing (supporting). Steven I Higgins: Conceptualization (supporting); Writing-original draft (supporting); Writing-review & editing (supporting). Anke Jentsch: Conceptualization (supporting); Writing-original draft (supporting); Writing-review & editing (supporting). Sigrid Liede-Schumann: Conceptualization (supporting); Writing-original draft (supporting); Writing-review & editing (supporting). Michael D. Pirie: Conceptualization (supporting); Writing-original draft (supporting); Writing-review & editing (supporting).

### **OPEN RESEARCH BADGES**



This article has been awarded Open Materials, Open Data Badges. All materials and data are publicly accessible via the Open Science Framework at https://doi.org/10.5061/dryad.2bvq83bkx.

### DATA AVAILABILITY STATEMENT

The phylogenetic tree, the data matrix, and R scripts used in the analysis of conifers are available at Dryad Digital Repository: https://doi.org/10.5061/dryad.2bvq83bkx (Nürk, Linder, et al., 2019).

# ORCID

Nicolai M. Nürk https://orcid.org/0000-0002-0471-644X H. Peter Linder https://orcid.org/0000-0002-1373-2708



### **REFERENCES**

- Aguilée, R., Gascuel, F., Lambert, A., & Ferriere, R. (2018). Clade diversification dynamics and the biotic and abiotic controls of speciation and extinction rates. *Nature Communications*, 9(1), 3013. https://doi.org/10.1038/s41467-018-05419-7
- Albert, V. A., Barbazuk, W. B., dePamphilis, C. W., Der, J. P., Leebens-Mack, J., Ma, H., ... Tomsho, L. (2013). The *Amborella* genome and the evolution of flowering plants. *Science*, 342(6165), 1241089–1241089. https://doi.org/10.1126/science.1241089
- Alfaro, M. E., Santini, F., Brock, C., Alamillo, H., Dornburg, A., Rabosky, D. L., ... Harmon, L. J. (2009). Nine exceptional radiations plus high turnover explain species diversity in jawed vertebrates. Proceedings of the National Academy of Sciences of the United States of America, 106(32), 13410-13414. https://doi.org/10.1073/pnas.0811087106
- Arakaki, M., Christin, P.-A., Nyffeler, R., Lendel, A., Eggli, U., Ogburn, R. M., ... Edwards, E. J. (2011). Contemporaneous and recent radiations of the world's major succulent plant lineages. *Proceedings of the National Academy of Sciences of the United States of America*, 108(20), 8379–8384. https://doi.org/10.1073/pnas.1100628108
- Aristide, L., & Morlon, H. (2019). Understanding the effect of competition during evolutionary radiations: An integrated model of phenotypic and species diversification. *Ecology Letters*, 22(12), 2006–2017. https://doi.org/10.1111/ele.13385
- Badgley, C., Smiley, T. M., Terry, R., Davis, E. B., DeSantis, L. R. G., Fox, D. L., ... Yanites, B. J. (2017). Biodiversity and topographic complexity: Modern and geohistorical perspectives. *Trends in Ecology & Evolution*, 32(3), 211–226. https://doi.org/10.1016/j.tree.2016.12.010
- Bailey, S. F., Dettman, J. R., Rainey, P. B., & Kassen, R. (2013). Competition both drives and impedes diversification in a model adaptive radiation. Proceedings of the Royal Society B: Biological Sciences, 280(1766), 20131253. https://doi.org/10.1098/rspb.2013.1253
- Baldwin, B. G. (1997). Adaptive radiation of the Hawaiian silversword alliance: Congruence and conflict of phylogenetic evidence from molecular and non-molecular investigations. In T. J. Givnish, & K. J. Sytsma (Eds.), *Molecular evolution and adaptive radiation* (pp. 103–128). London, UK: Cambridge University Press.
- Baldwin, B. G., & Sanderson, M. J. (1998). Age and rate of diversification of the Hawaiian silversword alliance (Compositae). *Proceedings of the National Academy of Sciences of the United States of America*, 95(16), 9402–9406. https://doi.org/10.1073/pnas.95.16.9402
- Beaulieu, J. M., & O'Meara, B. C. (2016). Detecting hidden diversification shifts in models of trait-dependent speciation and extinction.

- Systematic Biology, 65(4), 583-601. https://doi.org/10.1093/sysbio/syw022
- Beaulieu, J. M., O'Meara, B. C., & Donoghue, M. J. (2013). Identifying hidden rate changes in the evolution of a binary morphological character: The evolution of plant habit in campanulid angiosperms. Systematic Biology, 62(5), 725–737. https://doi.org/10.1093/sysbio/syt034
- Beerling, D. J., & Osborne, C. P. (2006). The origin of the savanna biome. *Global Change Biology*, 12(11), 2023–2031. https://doi.org/10.1111/j.1365-2486.2006.01239.x
- Benton, M. J. (1995). Diversification and extinction in the history of life. Science, 268(5207), 52-58. https://doi.org/10.1126/science.7701342
- Benton, M. J. (2009). The Red Queen and the Court Jester: Species diversity and the role of biotic and abiotic factors through time. *Science*, 323(5915), 728-732. https://doi.org/10.1126/science.1157719
- Bond, W. J., Woodward, F. I., & Midgley, G. F. (2005). The global distribution of ecosystems in a world without fire. *New Phytologist*, 165(2), 525–537. https://doi.org/10.1111/j.1469-8137.2004.01252.x
- Borregaard, M. K., Amorim, I. R., Borges, P. A. V., Cabral, J. S., Fernández-Palacios, J. M., Field, R., ... Whittaker, R. J. (2017). Oceanic island biogeography through the lens of the general dynamic model: Assessment and prospect. *Biological Reviews*, 92(2), 830–853. https://doi.org/10.1111/brv.12256
- Borregaard, M. K., Matthews, T. J., Whittaker, R. J., & Field, R. (2016). The general dynamic model: Towards a unified theory of island biogeography? *Global Ecology and Biogeography*, 25(7), 805–816. https://doi.org/10.1111/geb.12348
- Bouchenak-Khelladi, Y., Onstein, R. E., Xing, Y., Schwery, O., & Linder, H. P. (2015). On the complexity of triggering evolutionary radiations. New Phytologist, 207(2), 313–326. https://doi.org/10.1111/nph.13331
- Boucher, F. C., Demery, V., Conti, E., Harmon, L. J., & Uyeda, J. (2018). A general model for estimating macroevolutionary landscapes. Systematic Biology, 67(2), 304–319. https://doi.org/10.1093/sysbio/syx075
- Brassac, J., & Blattner, F. R. (2015). Species-level phylogeny and polyploid relationships in *Hordeum* (Poaceae) inferred by next-generation sequencing and *in silico* cloning of multiple nuclear loci. *Systematic Biology*, 64(5), 792–808. https://doi.org/10.1093/sysbio/syv035
- Brawand, D., Wagner, C. E., Li, Y. I., Malinsky, M., Keller, I., Fan, S., ... Di Palma, F. (2014). The genomic substrate for adaptive radiation in African cichlid fish. *Nature*, 513(7518), 375–381. https://doi. org/10.1038/nature13726
- Breitkopf, H., Onstein, R. E., Cafasso, D., Schlüter, P. M., & Cozzolino, S. (2015). Multiple shifts to different pollinators fuelled rapid diversification in sexually deceptive *Ophrys* orchids. *New Phytologist*, 207(2), 377–389. https://doi.org/10.1111/nph.13219
- Brodersen, J., Post, D. M., & Seehausen, O. (2018). Upward adaptive radiation cascades: Predator diversification induced by prey diversification. *Trends in Ecology & Evolution*, 33(1), 59–70. https://doi.org/10.1016/j.tree.2017.09.016
- Burnham, K. P., & Anderson, D. R. (2002). Model selection and multimodel inference: A practical information-theoretic approach, 2nd ed. New York, Berlin, Heidelberg: Springer Verlag.
- Butler, M. A., & King, A. A. (2004). Phylogenetic comparative analysis: A modeling approach for adaptive evolution. *American Naturalist*, 164(6), 683–695. https://doi.org/10.1086/426002
- Caetano, D. S., O'Meara, B. C., & Beaulieu, J. M. (2018). Hidden state models improve state-dependent diversification approaches, including biogeographical models. *Evolution*, 27(11), 2308–2324. https:// doi.org/10.1111/evo.13602
- Comes, H. P., Tribsch, A., & Bittkau, C. (2008). Plant speciation in continental island floras as exemplified by Nigella in the Aegean Archipelago. Philosophical Transactions of the Royal Society of London.

- Series B, Biological Sciences, 363(1506), 3083-3096. https://doi.org/10.1098/rstb.2008.0063
- Condamine, F. L., Romieu, J., & Guinot, G. (2019). Climate cooling and clade competition likely drove the decline of lamniform sharks. *Proceedings of the National Academy of Sciences*, 116(41), 20584–20590. https://doi.org/10.1073/pnas.1902693116
- Cooney, C. R., Bright, J. A., Capp, E. J. R., Chira, A. M., Hughes, E. C., Moody, C. J. A., ... Thomas, G. H. (2017). Mega-evolutionary dynamics of the adaptive radiation of birds. *Nature*, 542(7641), 344–347. https://doi.org/10.1038/nature21074
- Czekanski-Moir, J. E., & Rundell, R. J. (2019). The ecology of nonecological speciation and nonadaptive radiations. *Trends in Ecology & Evolution*, 34(5), 400–415. https://doi.org/10.1016/j.tree.2019.01.012
- Davis, C. C., Schaefer, H., Xi, Z., Baum, D. A., Donoghue, M. J., & Harmon, L. J. (2014). Long-term morphological stasis maintained by a plant-pollinator mutualism. *Proceedings of the National Academy of Sciences of the United States of America*, 111(16), 5914–5919. https://doi.org/10.1073/pnas.1403157111
- de Vladar, H. P., Santos, M., & Szathmary, E. (2017). Grand views of evolution. *Trends in Ecology & Evolution*, 32(5), 324–334. https://doi.org/10.1016/j.tree.2017.01.008
- Degnan, J. H., & Rosenberg, N. A. (2006). Discordance of species trees with their most likely gene trees. *PLoS Genetics*, 2(5), 762–768. https://doi.org/10.1371/journal.pgen.0020068
- Donoghue, M. J., & Edwards, E. J. (2014). Biome shifts and niche evolution in plants. Annual Review of Ecology, Evolution, and Systematics, 45(1), 547–572. https://doi.org/10.1146/annurev-ecolsys-12021 3-091905
- Donoghue, M. J., & Sanderson, M. J. (2015). Confluence, synnovation, and depauperons in plant diversification. *New Phytologist*, 207(2), 260–274. https://doi.org/10.1111/nph.13367
- Drummond, A. J., Ho, S. Y. W., Phillips, M. J., & Rambaut, A. (2006). Relaxed phylogenetics and dating with confidence. *PLoS Biology*, 4(5), 699–710. https://doi.org/10.1371/journal.pbio.0040088
- Drummond, C. S., Eastwood, R. J., Miotto, S. T. S., & Hughes, C. E. (2012). Multiple continental radiations and correlates of diversification in *Lupinus* (Leguminosae): Testing for key innovation with incomplete taxon sampling. *Systematic Biology*, 61(3), 443–460. https://doi.org/10.1093/sysbio/syr126
- Duret, L. (2002). Evolution of synonymous codon usage in metazoans. Current Opinion in Genetics & Development, 12(6), 640–649. https://doi.org/10.1016/S0959-437x(02)00353-2
- Edwards, S. V. (2009). Is a new and general theory of molecular systematics emerging? Evolution, 63(1), 1–19. 1111/J.1558-5646.2008.00549.X
- Eldredge, N., & Gould, S. J. (1972). Speciation and punctuated equilibria: An alternative to phyletic gradualism. In T. J. M. Schopf (Ed.), Models in paleobiology (pp. 82–115). San Francisco, CA: Freeman, Cooper and Company.
- Erwin, D. H. (1992). A preliminary classification of evolutionary radiations. *Historical Biology*, 6(2), 133–147. https://doi.org/10.1080/10292 389209380423
- Erwin, D. H. (2001). Lessons from the past: Biotic recoveries from mass extinctions. *Proceedings of the National Academy of Sciences*, *98*(10), 5399–5403. https://doi.org/10.1073/pnas.091092698
- Erwin, D. H. (2015). Novelty and Innovation in the history of life. *Current Biology*, 25(19), R930-R940. https://doi.org/10.1016/j.cub.2015.08.019
- Erwin, D. H. (2017). The topology of evolutionary novelty and innovation in macroevolution. *Philosophical Transactions of the Royal Society of London. Series B, Biological Sciences*, 372(1735), 20160422. https://doi.org/10.1098/rstb.2016.0422
- Ezard, T. H. G., Aze, T., Pearson, P. N., & Purvis, A. (2011). Interplay between changing climate and species' ecology drives macroevolutionary dynamics. *Science*, 332(6027), 349–351. https://doi.org/10.1126/science.1203060

- Farjon, A. (2018). The Kew review: Conifers of the world. Kew Bulletin, 73(8), 1-16. https://doi.org/10.1007/s12225-018-9738-5
- Felsenstein, J. (1973). Maximum-likelihood estimation of evolutionary trees from continuous characters. American Journal of Human Genetics, 25(5), 471-492. https://doi.org/10.2307/2412304
- Felsenstein, J. (1981). Evolutionary trees from DNA sequences: A maximum likelihood approach. Journal of Molecular Evolution, 17(6), 368-376. https://doi.org/10.1007/BF01734359
- Felsenstein, J. (1985). Phylogenies and the comparative method. American Naturalist, 125(1), 1-15. https://doi.org/10.1086/ 284325
- Felsenstein, J. (2012). A comparative method for both discrete and continuous characters using the threshold model. American Naturalist, 179(2), 145-156. https://doi.org/10.1086/663681
- Field, R., Hawkins, B. A., Cornell, H. V., Currie, D. J., Diniz-Filho, J. A. F., Guégan, J.-F., ... Turner, J. R. G. (2009). Spatial species-richness gradients across scales: A meta-analysis. Journal of Biogeography, 36(1), 132-147. https://doi.org/10.1111/j.1365-2699.2008.01963.x
- FitzJohn, R. G. (2010). Quantitative traits and diversification. Systematic Biology, 59(6), 619-633. https://doi.org/10.1093/sysbio/syq053
- FitzJohn, R. G. (2012). Diversitree: Comparative phylogenetic analyses of diversification in R. Methods in Ecology and Evolution, 3(6), 1084-1092. https://doi.org/10.1111/j.2041-210X.2012.00234.x
- Flantua, S. G. A., & Hooghiemstra, H. (2018). Historical connectivity and mountain biodiversity. In C. Hoorn, A. Perrigo, & A. Antonelli (Eds.), Mountains, climate and biodiversity (pp. 171–186): Oxford, UK: Wiley-Blackwell.
- Flantua, S. G. A., O'Dea, A., Onstein, R. E., Giraldo, C., & Hooghiemstra, H. (2019). The flickering connectivity system of the north Andean páramos. Journal of Biogeography, 46(1), 1808-1825. https://doi. org/10.1111/jbi.13607
- Flegr, J. (2010). Elastic, not plastic species: Frozen plasticity theory and the origin of adaptive evolution in sexually reproducing organisms. Biology Direct, 5, 2. https://doi.org/10.1186/1745-6150-5-2
- Foote, M. (2000). Origination and extinction components of taxonomic diversity: Paleozoic and post-Paleozoic dynamics. Paleobiology, 26(4), 578-605. https://doi.org/10.1666/0094-8373(2000)026
- Fryer, G. (1969). Speciation and adaptive radiation in African lakes. SIL Proceedings, 1922-2010, 17(1), 303-322. https://doi. org/10.1080/03680770.1968.11895855
- Gavini, S. S., Ezcurra, C., & Aizen, M. A. (2019). Plant-plant interactions promote alpine diversification. Evolutionary Ecology, 33(2), 195-209. https://doi.org/10.1007/s10682-019-09972-5
- Gittenberger, E. (1991). What about non-adaptive radiation. Biological Journal of the Linnean Society, 43(4), 263-272. https://doi. org/10.1111/j.1095-8312.1991.tb00598.x
- Gittenberger, E. (2004). Radiation and adaptation, evolutionary biology and semantics. Organisms Diversity & Evolution, 4(3), 135-136. https://doi.org/10.1016/j.ode.2004.04.002
- Givnish, T. J. (2015). Adaptive radiation versus "radiation" and "explosive diversification": Why conceptual distinctions are fundamental to understanding evolution. New Phytologist, 207(2), 297-303. https://doi. org/10.1111/nph.13482
- Givnish, T. J., Millam, K. C., Mast, A. R., Paterson, T. B., Theim, T. J., Hipp, A. L., ... Sytsma, K. J. (2009). Origin, adaptive radiation and diversification of the Hawaiian lobeliads. (Asterales: Campanulaceae). Proceedings of the Royal Society of London. Series B, Biological Sciences, 276(1656), 407-416. https://doi.org/10.1098/ rspb.2008.1204
- Goldberg, E. E., Lancaster, L. T., & Ree, R. H. (2011). Phylogenetic inference of reciprocal effects between geographic range evolution and diversification. Systematic Biology, 60(4), 451-465. https://doi. org/10.1093/sysbio/syr046

- Gould, S. J., & Eldredge, N. (1977). Punctuated equilibria: The tempo and mode of evolution reconsidered. Paleobiology, 3(2), 115-151. https:// doi.org/10.1017/S0094837300005224
- Gould, S. J., & Vrba, E. S. (1982). Exaptation A missing term in the science of form. Paleobiology, 8(1), 4-15. https://doi.org/10.1017/ 50094837300004310
- Grafen, A. (1989). The phylogenetic regression. Philosophical Transactions of the Royal Society of London Series B-Biological Sciences, 326(1233), 119-157. https://doi.org/10.1098/rstb.1989.0106
- Guerrero, P. C., Rosas, M., Arroyo, M. T. K., & Wiens, J. J. (2013). Evolutionary lag times and recent origin of the biota of an ancient desert (Atacama-Sechura). Proceedings of the National Academy of Sciences, 110(28), 11469-11474. https://doi.org/10.1073/ pnas.1308721110
- Harmon, L. J. (2018). Phylogenetic comparative methods, version 1.4. https://lukejharmon.github.io/pcm/
- Harmon, L. J., Andreazzi, C. S., Débarre, F., Drury, J., Goldberg, E. E., Martins, A. B., ... Matthews, B. (2019). Detecting the macroevolutionary signal of species interactions. Journal of Evolutionary Biology, 32(8), 769-782. https://doi.org/10.1111/jeb.13477
- Harmon, L. J., & Harrison, S. (2015). Species diversity is dynamic and unbounded at local and continental scales. American Naturalist, 185(5), 584-593. https://doi.org/10.1086/680859
- Harpole, W. S., Sullivan, L. L., Lind, E. M., Firn, J., Adler, P. B., Borer, E. T., ... Wragg, P. D. (2016). Addition of multiple limiting resources reduces grassland diversity. Nature, 537(7618), 93-96. https://doi. org/10.1038/nature19324
- Heard, S. B., & Hauser, D. L. (1995). Key evolutionary innovations and their ecological mechanisms. Historical Biology, 10(2), 151-173. https://doi.org/10.1080/10292389509380518
- Hennig, W. (1950). Grundzüge einer Theorie der phylogenetischen Systematik. Berlin, Germany: Deutscher Zentralverlag.
- Hennig, W. (1965). Phylogenetic systematics. Annual Review of Entomology, 10, 97-116. papers://45568F70-9A94-472F-BFDF-D607B4F5E0A4/Paper/p965
- Higgins, S. I., O'Hara, R. B., Bykova, O., Cramer, M. D., Chuine, I., Gerstner, E.-M., ... Scheiter, S. (2012). A physiological analogy of the niche for projecting the potential distribution of plants. Journal of Biogeography, 39(12), 2132-2145. https://doi. org/10.1111/j.1365-2699.2012.02752.x
- Ho, L. S. T., & Ané, C. (2014). A linear-time algorithm for Gaussian and non-Gaussian trait evolution models. Systematic Biology, 63(3), 397-408. https://doi.org/10.1093/sysbio/syu005
- Höhna, S., Heath, T. A., Boussau, B., Landis, M. J., Ronquist, F., & Huelsenbeck, J. P. (2014). Probabilistic graphical model representation in phylogenetics. Systematic Biology, 63(5), 753-771. https://doi. org/10.1093/sysbio/syu039
- Holt, R. D. (2009). Bringing the Hutchinsonian niche into the 21st century: Ecological and evolutionary perspectives. Proceedings of the National Academy of Sciences of the United States of America, 106, 19659-19665. https://doi.org/10.1073/pnas.0905137106
- Huelsenbeck, J. P., Nielsen, R., & Bollback, J. P. (2003). Stochastic mapping of morphological characters. Systematic Biology, 52(2), 131-158. https://doi.org/10.1080/10635150390192780
- Huelsenbeck, J. P., Ronguist, F., Nielsen, R., & Bollback, J. P. (2001). Bayesian inference of phylogeny and its impact on evolutionary biology. Science, 294(5550), 2310-2314.
- Huey, R. B., Garland, T., & Turelli, M. (2019). Revisiting a key innovation in evolutionary biology: Felsenstein's "phylogenies and the comparative method". The American Naturalist, 193(6), 755-772. https://doi. org/10.1086/703055
- Hughes, C. E., & Atchison, G. W. (2015). The ubiquity of alpine plant radiations: From the andes to the hengduan mountains. New Phytologist, 207(2), 275-282. https://doi.org/10.1111/nph.13230

- Hughes, C. E., & Eastwood, R. (2006). Island radiation on a continental scale: Exceptional rates of plant diversification after uplift of the Andes. Proceedings of the National Academy of Sciences of the United States of America, 103(27), 10334–10339. https://doi.org/10.1073/pnas.0601928103
- Hunter, J. P. (1998). Key innovations and the ecology of macroevolution. Trends in Ecology & Evolution, 13(1), 31–36. https://doi.org/10.1016/ S0169-5347(97)01273-1
- Irisarri, I., Singh, P., Koblmüller, S., Torres-Dowdall, J., Henning, F., Franchini, P., ... Meyer, A. (2018). Phylogenomics uncovers early hybridization and adaptive loci shaping the radiation of Lake Tanganyika cichlid fishes. *Nature Communications*, 9(1), 3159. https://doi.org/10.1038/s41467-018-05479-9
- Ives, A. R. (2019). R2s for correlated data: Phylogenetic models, LMMs, and GLMMs. Systematic Biology, 68(2), 234–251. https://doi.org/10.1093/sysbio/syy060
- Ives, A. R., & Li, D. (2018). rr2: An R package to calculate R2s for regression models. *Journal of Open Source Software*, 3(30), 1028. https://doi.org/10.21105/joss.01028
- Jentsch, A., & White, P. S. (2019). A theory of pulse dynamics and disturbance in ecology. *Ecology*, 100(7), e02734. https://doi.org/10.1002/ecy.2734
- Johnson, S. D., Linder, H. P., & Steiner, K. E. (1998). Phylogeny and radiation of pollination systems in *Disa* (Orchidaceae). *American Journal of Botany*, 85(3), 402-411. https://doi.org/10.2307/2446333
- Jonsson, K. A., Fabre, P.-H., Fritz, S. A., Etienne, R. S., Ricklefs, R. E., Jorgensen, T. B., ... Irestedt, M. (2012). Ecological and evolutionary determinants for the adaptive radiation of the Madagascan vangas. Proceedings of the National Academy of Sciences of the United States of America, 109(17), 6620–6625. https://doi.org/10.1073/pnas.11158 35109
- Kimura, M. (1968). Evolutionary rate at the molecular level. *Nature*, 217(5129), 624-626. https://doi.org/10.1038/217624a0
- Kozak, K. H., & Wiens, J. J. (2010). Accelerated rates of climatic-niche evolution underlie rapid species diversification. *Ecology Letters*, 13(11), 1378–1389. https://doi.org/10.1111/j.1461-0248.2010.01530.x
- Laland, K. N., Matthews, B., & Feldman, M. W. (2016). An introduction to niche construction theory. Evolutionary Ecology, 30(1), 191–202. https://doi.org/10.1007/s10682-016-9821-z
- Landis, J. B., Soltis, D. E., Li, Z., Marx, H. E., Barker, M. S., Tank, D. C., & Soltis, P. S. (2018). Impact of whole-genome duplication events on diversification rates in angiosperms. *American Journal of Botany*, 105(3), 348–363. https://doi.org/10.1002/ajb2.1060
- Larcombe, M. J., Jordan, G. J., Bryant, D., & Higgins, S. I. (2018). The dimensionality of niche space allows bounded and unbounded processes to jointly influence diversification. *Nature Communications*, 9(1), 4258. https://doi.org/10.1038/s41467-018-06732-x
- Leslie, A. B., Beaulieu, J. M., Rai, H. S., Crane, P. R., Donoghue, M. J., & Mathews, S. (2012). Hemisphere-scale differences in conifer evolutionary dynamics. Proceedings of the National Academy of Sciences of the United States of America, 109(40), 16217–16221. https://doi. org/10.1073/pnas.1213621109
- Liem, K. F. (1973). Evolutionary strategies and morphological innovations: Cichlid pharyngeal jaws. Systematic Zoology, 22(4), 425–441. https://doi.org/10.2307/2412950
- Lim, J. Y., & Marshall, C. R. (2017). The true tempo of evolutionary radiation and decline revealed on the Hawaiian archipelago. *Nature*, 543(7647), 710–713. https://doi.org/10.1038/nature21675
- Linder, H. P., & Bouchenak-Khelladi, Y. (2017). Adaptive radiations should not be simplified: The case of the danthonioid grasses. *Molecular Phylogenetics and Evolution*, 117, 179–190. https://doi.org/10.1016/j. ympev.2017.10.003
- Linder, H. P., Lehmann, C. E. R., Archibald, S., Osborne, C. P., & Richardson, D. M. (2018). Global grass (Poaceae) success underpinned by traits facilitating colonization, persistence and habitat transformation.

- Biological Reviews, 93(2), 1125–1144. https://doi.org/10.1111/brv.12388
- Losos, J. B. (1994). Integrative approaches to evolutionary ecology Anolis Lizards as model systems. *Annual Review of Ecology and Systematics*, 25(1), 467–493. https://doi.org/10.1146/annurev.es.25.110194.002343
- Losos, J. B., & Ricklefs, R. E. (2009). Adaptation and diversification on islands. *Nature*, 457(7231), 830–836. https://doi.org/10.1038/nature07893
- Luebert, F., & Weigend, M. (2014). Phylogenetic insights into Andean plant diversification. Frontiers in Ecology and Evolution, 2, 27. https:// doi.org/10.3389/fevo.2014.00027
- Maddison, W. P. (1997). Gene trees in species trees. *Systematic Biology*, 46(3), 523–536. https://doi.org/10.1093/sysbio/46.3.523
- Maddison, W. P., & FitzJohn, R. G. (2015). The unsolved challenge to phylogenetic correlation tests for categorical characters. Systematic Biology, 64(1), 127–136. https://doi.org/10.1093/sysbi o/syu070
- Maddison, W. P., Midford, P. E., & Otto, S. P. (2007). Estimating a binary character's effect on speciation and extinction. *Systematic Biology*, 56(5), 701–710. https://doi.org/10.1080/10635150701607033
- Magallón, S. S., & Sanderson, M. J. (2001). Absolute diversification rates in Angiosperm clades. *Evolution*, 55(9), 1762–1780. https://doi.org/10.2307/2680421
- Marazzi, B., Ané, C., Simon, M. F., Delgado-Salinas, A., Luckow, M., & Sanderson, M. J. (2012). Locating evolutionary precursors on a phylogenetic tree. *Evolution*, 66(12), 3918–3930. https://doi.org/10.1111/j.1558-5646.2012.01720.x
- Marques, D. A., Meier, J. I., & Seehausen, O. (2019). A combinatorial view on speciation and adaptive radiation. *Trends in Ecology & Evolution*, 34(6), 531–544. https://doi.org/10.1016/j.tree.2019.02.008
- Marshall, C. R., & Quental, T. B. (2016). The uncertain role of diversity dependence in species diversification and the need to incorporate time-varying carrying capacities. *Philosophical Transactions of the Royal Society of London. Series B, Biological Sciences*, 371(1691), 20150217. https://doi.org/10.1098/rstb.2015.0217
- Martins, E. P., & Hansen, T. F. (1997). Phylogenies and the comparative method: A general approach to incorporating phylogenetic information into the analysis of interspecific data. *American Naturalist*, 149(4), 646-667. https://doi.org/10.1086/286013
- Mayr, E. (1954). Geographic speciation in tropical Echinoids. *Evolution*, 8(1), 1–18. https://doi.org/10.1111/j.1558-5646.1954.tb00104.x
- McInerny, G. J., & Etienne, R. S. (2012). Stitch the niche a practical philosophy and visual schematic for the niche concept. *Journal of Biogeography*, 39(12), 2103–2111. https://doi.org/10.1111/jbi.12032
- McInerny, G. J., Etienne, R. S., & Higgins, S. (2012). Ditch the niche is the niche a useful concept in ecology or species distribution modelling? *Journal of Biogeography*, 39(12), 2096–2102. https://doi.org/10.1111/jbii 12033
- McPeek, M. A. (2008). The ecological dynamics of clade diversification and community assembly. *The American Naturalist*, 172(6), E270–E284. https://doi.org/10.1086/593137
- Meier, J. I., Marques, D. A., Mwaiko, S., Wagner, C. E., Excoffier, L., & Seehausen, O. (2017). Ancient hybridization fuels rapid cichlid fish adaptive radiations. *Nature Communications*, 8, 14363. https://doi.org/10.1038/ncomms14363
- Miller, A. H. (1949). Some ecologic and morphologic considerations in the evolution of higher taxonomic categories. In E. Mayr, & E. Schüz (Eds.), Ornithologie als Biologische Wissenschaft: 28 Beiträge als Festschrift zum 60. Geburtstag von Erwin Stresemann (22. November, Vol. 1949) (pp. 84–88). Heidelberg, Germany: Carl Winter.
- Morlon, H. (2014). Phylogenetic approaches for studying diversification. *Ecology Letters*, 17(4), 508–525. https://doi.org/10.1111/ele.12251

on WILEY-

- Naciri, Y., & Linder, H. P. (2020). The genetics of evolutionary radiations. *Biological Reviews*, 1–71. https://doi.org/10.1111/brv.12598
- Nee, S., May, R. M., & Harvey, P. H. (1994). The reconstructed evolutionary process. *Philosophical Transactions of the Royal Society of London. Series B, Biological Sciences*, 344(1309), 305–311. https://doi.org/10.1098/rstb.1994.0068
- Nevado, B., Atchison, G. W., Hughes, C. E., & Filatov, D. A. (2016). Widespread adaptive evolution during repeated evolutionary radiations in New World lupins. *Nature Communications*, 7(12384), 1–9. https://doi.org/10.1038/ncomms12384
- Nürk, N. M., Atchison, G. W., & Hughes, C. E. (2019). Island woodiness underpins accelerated disparification in plant radiations. New Phytologist, 224(1), 518–531. https://doi.org/10.1111/nph.15797
- Nürk, N. M., Linder, H. P., Onstein, R. E., Larcombe, M. J., Hughes, C. E., Piñeiro Fernández, L., ... Pirie, M. D. (2019). Diversification in evolutionary arenas – assessment and synthesis. Dryad Digital Repository, Dataset, Retrieved from: https://doi.org/10.5061/dryad.2bvq83bkx
- Nürk, N. M., Michling, F., & Linder, H. P. (2018). Are the radiations of temperate lineages in tropical alpine ecosystems pre-adapted? *Global Ecology and Biogeography*, 27(3), 334–345. https://doi.org/10.1111/geb.12699
- Ogburn, R. M., & Edwards, E. J. (2015). Life history lability underlies rapid climate niche evolution in the angiosperm clade Montiaceae. *Molecular Phylogenetics and Evolution*, 92(1), 181–192. https://doi.org/10.1016/j.ympev.2015.06.006
- Olson, M. E., Arroyo-Santos, A., & Vergara-Silva, F. (2019). A user's guide to metaphors in ecology and evolution. *Trends in Ecology & Evolution*, 34(7), 605–615. https://doi.org/10.1016/j.tree.2019.03.001
- O'Meara, B. C. (2012). Evolutionary inferences from phylogenies: A review of methods. *Annual Review of Ecology, Evolution, and Systematics*, 43(1), 267–285. https://doi.org/10.1146/annurev-ecolsys-110411-160331
- O'Meara, B. C., Ané, C., Sanderson, M. J., & Wainwright, P. C. (2006). Testing for different rates of continuous trait evolution using likelihood. *Evolution*, 60(5), 922–933. https://doi.org/10.1111/j.0014-3820.2006.tb01171.x
- O'Meara, B. C., & Beaulieu, J. M. (2016). Past, future, and present of state-dependent models of diversification. *American Journal of Botany*, 103(5), 792–795. https://doi.org/10.3732/ajb.1600012
- Onstein, R. E., Baker, W. J., Couvreur, T. L. P., Faurby, S., Herrera-Alsina, L., Svenning, J. C., & Kissling, W. D. (2018). To adapt or go extinct? The fate of megafaunal palm fruits under past global change. *Proceedings of the Royal Society of London. Series B, Biological Sciences*, 285(1880), 20180882. https://doi.org/10.1098/rspb.2018.0882
- Orr, H. A. (2005). The genetic theory of adaptation: A brief history. *Nature Reviews Genetics*, 6(2), 119–127. https://doi.org/10.1038/nrg1523
- Osborn, H. F. (1902). The law of adaptive radiation. The American Naturalist, 36(425), 353-363. www.jstor.org/stable/2453444
- Pagel, M. (1994). Detecting correlated evolution on phylogenies: A general method for the comparative analysis of discrete characters. Proceedings of the Royal Society of London. Series B, Biological Sciences, 225(1342), 37–45. https://doi.org/10.1098/rspb.1994.0006
- Paulus, H. F., & Gack, C. (1990). Pollinators as prepollinating isolation factors: Evolution and speciation in *Ophrys* (Orchidaceae). *Israel Journal of Botany*, 39(1–2), 43–79. https://doi.org/10.1080/00212 13X.1990.10677133
- Pennell, M. W., & Harmon, L. J. (2013). An integrative view of phylogenetic comparative methods: Connections to population genetics, community ecology, and paleobiology. Annals of the New York Academy of Sciences, 1289(1), 90–105. https://doi.org/10.1111/nyas.12157
- Pillon, Y., & Buerki, S. (2017). How old are island endemics? Biological Journal of the Linnean Society, 121(2), 469-474. https://doi. org/10.1093/biolinnean/blx005
- Pires, M. M., Silvestro, D., & Quental, T. B. (2017). Interactions within and between clades shaped the diversification of terrestrial carnivores. *Evolution*, 71(7), 1855–1864. https://doi.org/10.1111/evo.13269

- Portner, H. O. (2002). Climate variations and the physiological basis of temperature dependent biogeography: Systemic to molecular hierarchy of thermal tolerance in animals. *Comparative Biochemistry and Physiology a-Molecular and Integrative Physiology*, 132(4), 739–761. https://doi.org/10.1016/S1095-6433(02)00045-4
- R Core Team (2013). R: A language and environment for statistical computing. Vienna, Austria: R Foundation for Statistical Computing. Retrieved from http://www.R-project.org
- Rabosky, D. L. (2013). Diversity-dependence, ecological speciation, and the role of competition in macroevolution. *Annual Review of Ecology*, *Evolution, and Systematics*, 44(1), 481–502. https://doi.org/10.1146/ annurev-ecolsys-110512-135800
- Rabosky, D. L. (2014). Automatic detection of key innovations, rate shifts, and diversity-dependence on phylogenetic trees. *PLoS ONE*, 9(2), e89543. https://doi.org/10.1371/journal.pone.0089543.t001
- Rabosky, D. L., & Glor, R. E. (2010). Equilibrium speciation dynamics in a model adaptive radiation of island lizards. *Proceedings of the National Academy of Sciences of the United States of America*, 107(51), 22178–22183. https://doi.org/10.1073/pnas.1007606107
- Rabosky, D. L., & Goldberg, E. E. (2015). Model inadequacy and mistaken inferences of trait-dependent speciation. Systematic Biology, 64(2), 340–355. https://doi.org/10.1093/sysbio/syu131
- Rainey, P. B., & Travisano, M. (1998). Adaptive radiation in a heterogeneous environment. *Nature*, 394(6688), 69–72. https://doi.org/10.1038/27900
- Rangel, T. F., Edwards, N. R., Holden, P. B., Diniz-Filho, J. A. F., Gosling, W. D., Coelho, M. T. P., ... Colwell, R. K. (2018). Modeling the ecology and evolution of biodiversity: Biogeographical cradles, museums, and graves. *Science*, *361*(6399), eaar5452. https://doi.org/10.1126/science.aar5452
- Revell, L. J. (2012). phytools: An R package for phylogenetic comparative biology (and other things). *Methods in Ecology and Evolution*, 3(2), 217–223. https://doi.org/10.1111/j.2041-210X.2011.00169.x
- Revell, L. J. (2014). Ancestral character estimation under the threshold model from quantitative genetics. *Evolution*, 68(3), 743–759. https://doi.org/10.1111/evo.12300
- Rohde, R. A., & Muller, R. A. (2005). Cycles in fossil diversity. *Nature*, 434(7030), 208–210. https://doi.org/10.1038/nature03339
- Rolshausen, G., Davies, T. J., & Hendry, A. P. (2018). Evolutionary rates standardized for evolutionary space: Perspectives on trait evolution. *Trends in Ecology & Evolution*, 33(6), 379–389. https://doi.org/10.1016/j.tree.2018.04.001
- Rosenblum, E. B., Sarver, B. A. J., Brown, J. W., Des Roches, S., Hardwick, K. M., Hether, T. D., ... Harmon, L. J. (2012). Goldilocks meets Santa Rosalia: An ephemeral speciation model explains patterns of diversification across time scales. *Evolutionary Biology*, 39(2), 255–261. https://doi.org/10.1007/s11692-012-9171-x
- Rundell, R. J., & Price, T. D. (2009). Adaptive radiation, nonadaptive radiation, ecological speciation and nonecological speciation. *Trends in Ecology & Evolution*, 24(7), 394–399. https://doi.org/10.1016/j.tree.2009.02.007
- Salzburger, W. (2018). Understanding explosive diversification through cichlid fish genomics. *Nature Reviews Genetics*, 19(11), 705–717. https://doi.org/10.1038/s41576-018-0043-9
- Sanderson, M. J., & Donoghue, M. J. (1994). Shifts in diversification rate with the origin of Angiosperms. *Science*, 264(5165), 1590–1593. https://doi.org/10.1126/science.264.5165.1590
- Schiestl, F. P., Ayasse, M., Paulus, H. F., Löfstedt, C., Hansson, B. S., Ibarra, F., & Francke, W. (1999). Orchid pollination by sexual swindle. *Nature*, *399*, 421–422. https://doi.org/10.1038/20829
- Schluter, D. (2000). The ecology of adaptive radiation. Oxford, New York: Oxford University Press.
- Schlüter, P. M., Xu, S., Gagliardini, V., Whittle, E. J., Shanklin, J., Grossniklaus, U., & Schiestl, F. P. (2011). Stearoyl-acyl carrier protein desaturases are associated with floral isolation in sexually deceptive orchids. Proceedings of the National Academy of Sciences of the United

- States of America, 108(14), 5696-5701. https://doi.org/10.1073/pnas.1013313108
- Schoener, T. W. (1968). The Anolis lizards of Bimini: Resource partitioning in a complex fauna. *Ecology*, 49(4), 704–726. https://doi.org/10.2307/1935534
- Sedeek, K. E. M., Scopece, G., Staedler, Y. M., Schönenberger, J., Cozzolino, S., Schiestl, F. P., & Schlüter, P. M. (2014). Genic rather than genome-wide differences between sexually deceptive *Ophrys* orchids with different pollinators. *Molecular Ecology*, 23(24), 6192– 6205. https://doi.org/10.1111/mec.12992
- Sedeek, K. E. M., Whittle, E., Guthörl, D., Grossniklaus, U., Shanklin, J., & Schlüter, P. M. (2016). Amino acid change in an orchid desaturase enables mimicry of the pollinator's sex pheromone. *Current Biology*, 26(11), 1505–1511. https://doi.org/10.1016/j.cub.2016.04.018
- Seehausen, O. (2015). Process and pattern in cichlid radiations inferences for understanding unusually high rates of evolutionary diversification. New Phytologist, 207(2), 304–312. https://doi.org/10.1111/nph.13450
- Silvestro, D., Antonelli, A., Salamin, N., & Quental, T. B. (2015). The role of clade competition in the diversification of North American canids. Proceedings of the National Academy of Sciences of the United States of America, 112(28), 8684–8689. https://doi.org/10.1073/pnas.15028 03112
- Simpson, G. G. (1944). Tempo and mode in evolution. New York, NY: Columbia University Press.
- Simpson, G. G. (1953). The major features of evolution. New York, NY: Columbia University Press.
- Stadler, T. (2011). Inferring speciation and extinction processes from extant species data. *Proceedings of the National Academy of Sciences of the United States of America*, 108(39), 16145–16146. https://doi.org/10.1073/pnas.1113242108
- Stanley, S. M. (1979). Macroevolution Pattern and process. San Francisco, CA: WH Freeman & Co.
- Storch, D., & Okie, J. G. (2019). The carrying capacity for species richness. *Global Ecology and Biogeography*, 28(10), 1519–1532. https://doi.org/10.1111/geb.12987
- Stroud, J. T., & Losos, J. B. (2016). Ecological opportunity and adaptive radiation. Annual Review of Ecology, Evolution, and Systematics, 47(1), 507–532. https://doi.org/10.1146/annurev-ecolsys-121415-032254
- Sundaram, M., Donoghue, M. J., Farjon, A., Filer, D., Mathews, S., Jetz, W., & Leslie, A. B. (2019). Accumulation over evolutionary time as a major cause of biodiversity hotspots in conifers. *Proceedings of the Royal Society B: Biological Sciences*, 286(1912), 20191887. https://doi.org/10.1098/rspb.2019.1887
- Tanentzap, A. J., Brandt, A. J., Smissen, R. D., Heenan, P. B., Fukami, T., & Lee, W. G. (2015). When do plant radiations influence community assembly? The importance of historical contingency in the race for niche space. New Phytologist, 207(2), 468–479. https://doi.org/10.1111/nph.13362
- Tank, D. C., Eastman, J. M., Pennell, M. W., Soltis, P. S., Soltis, D. E., Hinchliff, C. E., ... Harmon, L. J. (2015). Nested radiations and the pulse of angiosperm diversification: Increased diversification rates often follow whole genome duplications. New Phytologist, 207(2), 454-467. https://doi.org/10.1111/nph.13491
- Title, P. O., & Rabosky, D. L. (2019). Tip rates, phylogenies and diversification: What are we estimating, and how good are the estimates? *Methods in Ecology and Evolution*, 10(6), 821–834. https://doi.org/10.1111/2041-210x.13153
- Uyeda, J. C., Zenil-Ferguson, R., & Pennell, M. W. (2018). Rethinking phylogenetic comparative methods. Systematic Biology, 67(6), 1091– 1109. https://doi.org/10.1093/sysbio/syy031

- Valente, L. M., Etienne, R. S., & Phillimore, A. B. (2014). The effects of island ontogeny on species diversity and phylogeny. *Proceedings of the Royal Society B: Biological Sciences*, 281(1784), 20133227-https:// doi.org/10.1098/rspb.2013.3227
- Valente, L. M., Phillimore, A. B., & Etienne, R. S. (2015). Equilibrium and non-equilibrium dynamics simultaneously operate in the Galápagos islands. *Ecology Letters*, 18(8), 844–852. https://doi.org/10.1111/ele.12461
- Van Valen, L. (1971). Adaptive zones and the orders of Mammals. *Evolution*, 25(2), 420–428. https://doi.org/10.1111/j.1558-5646.1971.tb018
- Van Valen, L. (1973). A new evolutionary law. Evolutionary Theory, 1(1), 1–30.
- Verboom, G. A., Bergh, N. G., Haiden, S. A., Hoffmann, V., & Britton, M. N. (2015). Topography as a driver of diversification in the Cape Floristic Region of South Africa. New Phytologist, 207(2), 368–376. https://doi.org/10.1111/nph.13342
- Wagner, C. E., Harmon, L. J., & Seehausen, O. (2012). Ecological opportunity and sexual selection together predict adaptive radiation. *Nature*, 487(7407), 366–370. https://doi.org/10.1038/nature11144
- Wagner, C. E., Harmon, L. J., & Seehausen, O. (2014). Cichlid species-area relationships are shaped by adaptive radiations that scale with area. *Ecology Letters*, 17(5), 583–592. https://doi.org/10.1111/ele.12260
- Weigelt, P., Steinbauer, M. J., Cabral, J. S., & Kreft, H. (2016). Late quaternary climate change shapes island biodiversity. *Nature*, 532(7597), 99–102. https://doi.org/10.1038/nature17443
- Wellborn, G. A., & Langerhans, R. B. (2015). Ecological opportunity and the adaptive diversification of lineages. *Ecology and Evolution*, *5*(1), 176–195. https://doi.org/10.1002/ece3.1347
- Whittaker, R. J., Triantis, K. A., & Ladle, R. J. (2008). A general dynamic theory of oceanic island biogeography. *Journal of Biogeography*, *35*(6), 977–994. https://doi.org/10.1111/j.1365-2699.2008.01892.x
- Xu, S., & Schlüter, P. M. (2015). Modeling the two-locus architecture of divergent pollinator adaptation: How variation in SAD paralogs affects fitness and evolutionary divergence in sexually deceptive orchids. Ecology and Evolution, 5, 493–502. https://doi.org/10.1002/ ece3.1378
- Xu, S., Schlüter, P. M., Grossniklaus, U., & Schiestl, F. P. (2012). The genetic basis of pollinator adaptation in a sexually deceptive orchid. *PLoS Genetics*, 8(8), e1002889. https://doi.org/10.1371/journ al.pgen.1002889
- Xu, S., Schlüter, P. M., Scopece, G., Breitkopf, H., Gross, K., Cozzolino, S., & Schiestl, F. P. (2011). Floral isolation is the main reproductive barrier among closely related sexually deceptive orchids. *Evolution*, 65(1), 2606–2620. https://doi. org/10.1111/j.1558-5646.2011.01323.x
- Zanne, A. E., Tank, D. C., Cornwell, W. K., Eastman, J. M., Smith, S. A., FitzJohn, R. G., ... Beaulieu, J. M. (2014). Three keys to the radiation of angiosperms into freezing environments. *Nature*, 506(7486), 89–92. https://doi.org/10.1038/nature12872

**How to cite this article:** Nürk NM, Linder HP, Onstein RE, et al. Diversification in evolutionary arenas—Assessment and synthesis. *Ecol Evol.* 2020;10:6163–6182. <a href="https://doi.org/10.1002/ece3.6313">https://doi.org/10.1002/ece3.6313</a>